

Attorneys and Counselors at Law 123 South Calhoun Street P.O. Box 391 32302 Tallahassee, FL 32301

P: (850) 224-9115 F: (850) 222-7560

ausley.com

April 4, 2023

ELECTRONIC FILING

Mr. Adam J. Teitzman, Commission Clerk Office of Commission Clerk Florida Public Service Commission 2540 Shumard Oak Boulevard Tallahassee, Florida 32399-0850

Re: Docket 20230023-GU, Petition for Rate Increase by Peoples Gas System, Inc.

Dear Mr. Teitzman:

Attached for filing on behalf of Peoples Gas System, Inc. in the above-referenced docket is the Direct Testimony of Lew Rutkin, Jr. and Exhibit No. LR-1.

Thank you for your assistance in connection with this matter.

(Document 5 of 18)

Sincerely,

Jeffry Wahlen

cc: Charles J. Rehwinkel, Public Counsel Jon Moyle, FIPUG Major Thompson, OGC Ryan Sandy, OGC

JJW/ne Attachment



BEFORE THE FLORIDA PUBLIC SERVICE COMMISSION

DOCKET NO. 20230023-GU

IN RE: PETITION FOR RATE INCREASE BY PEOPLES GAS SYSTEM, INC.

PREPARED DIRECT TESTIMONY AND EXHIBIT

OF

LEW RUTKIN, JR.

PEOPLES GAS SYSTEM, INC. DOCKET NO. 20230023-GU WITNESS: RUTKIN

TABLE OF CONTENTS

PREPARED DIRECT TESTIMONY AND EXHIBIT

OF

LEW RUTKIN, JR.

PEOPLES' DISTRIBUTION SYSTEM	. 5
LARGE CUSTOMER REVENUE FORECASTING	. 9
LARGE CUSTOMER SYSTEM EXPANSION AND CAPITAL PROJECTS	11
INVESTING IN INNOVATION AND CLEAN ENERGY SOLUTIONS	15
COMPRESSED NATURAL GAS	17
LIQUIFIED NATURAL GAS	18
RENEWABLE NATURAL GAS	21
NEW RIVER RNG PROJECT	25
BRIGHTMARK RNG PROJECT	27
ALLIANCE DAIRIES RNG PROJECT	31
TEST YEAR OPERATIONS AND MAINTENANCE EXPENSES	38
MINIMUM VOLUME COMMITMENT GAS TRANSPORTATION AGREEMENT	41
SUMMARY	41
EXHIBIT	44

PEOPLES GAS SYSTEM, INC. DOCKET NO. 20230023-GU WITNESS: RUTKIN

1		BEFORE THE FLORIDA PUBLIC SERVICE COMMISSION
2		PREPARED DIRECT TESTIMONY
3		OF
4		LEW RUTKIN, JR.
5		
6	Q.	Please state your name, address, occupation and employer.
7		
8	Α.	My name is Lew Rutkin, Jr. My business address is 702 North
9		Franklin Street, Tampa, Florida 33602. I am employed by
10		Peoples Gas System, Inc. ("Peoples" or the "company"), as its
11		Vice President of Gas Supply and Development.
12		
13	Q.	Please describe your duties and responsibilities in that
14		position.
15		
16	A.	I lead our Gas Supply and Development team, which performs
17		several functions for Peoples. The team is responsible for
18		ensuring that the company has adequate gas supply and pipeline
19		transportation capacity to serve our growing system and
20		performs our natural gas commodity and transportation trading
21		activities. It manages the company's Natural Choice
22		Transportation Service and Individual Transportation Services
23		programs as approved by the Florida Public Service Commission
24		("Commission"). It also coordinates the company's system
25		expansion activities for large commercial and industrial

customers, electric power generators, and customers who are interested in using compressed natural gas ("CNG"), liquified natural gas ("LNG"), and renewable natural gas ("RNG") as part of their energy solutions. I will refer to these customers collectively as "Large Customer(s)" in my direct testimony. 6

1

2

3

4

5

7

10

- Please summarize your educational background and business 8 Q. experience. 9
- Α. I began working for our affiliate, Tampa Electric Company 11 ("Tampa Electric"), as a cooperative education student in 12 2001, graduated from the University of South Florida with a 13 Bachelor of Arts degree in Mathematics in 2003, and then 14 joined Tampa Electric as a risk analyst. I left Tampa Electric 15 in 2005, and from 2005 to 2019 worked for three different 16 competitive energy companies where I performed a variety of 17 functions, including: (1) gas supply management; 18 (2) marketing and trading derivative and physical structures, 19 including exchange futures, fixed-price swaps, basis swaps, 20 swing swaps, storage spreads, exchange options, and forward 21 physical gas; and (3) developing and marketing two interstate 22 natural gas pipeline systems (Gulfstream Natural Gas System 23 and Sabal Trail Transmission pipeline) that serve the state 24 of Florida. I rejoined the TECO Energy family in 2019 as 25

	I	
1		Director of Gas Supply and Development for Peoples. I was
2		promoted to my current position in 2021.
3		
4	Q.	Please describe the company's Gas Supply and Development
5		team.
6		
7	A.	Peoples' Gas Supply and Development team consisted of 28 team
8		members as of December 31, 2022 and is expected to grow to 38
9		team members by December 31, 2024. I will discuss the addition
10		of 11 team members between 2023 and 2024 later in my direct
11		testimony, which includes the replacement of one team member
12		that left in January 2023. Approximately half of my team is
13		focused on gas supply, pipeline transportation capacity,
14		resource planning, and gas trading activities. Another
15		portion of my team manages relationships with existing and
16		new Large Customers and another portion is dedicated to
17		supporting customers pursuing LNG, CNG, or RNG options for
18		gas service. Our relationship managers stay alert for
19		opportunities to: (1) serve new customers by expanding our
20		system and (2) serve existing customers who plan to use more
21		gas by expanding our system. I will discuss the growth of the
22		Gas Supply and Development team later in my direct testimony.
23		
24	Q.	What are the purposes of your prepared direct testimony in
25		this proceeding?

The purposes of my direct testimony are to: (1) describe the Α. 1 2 company's system of distribution pipeline, contracted pipeline capacity, and supply arrangements, and how Peoples 3 manage and expand those system assets to serve our growing 4 small and Large Customer base; (2) describe how the company 5 developed our 2024 test year revenue forecast for the Large 6 Customer classes; (3) discuss the major capital projects 7 Peoples is undertaking to serve Large Customers from our last 8 general base rate proceeding to the 2024 test year, (4) 9 describe how the company is investing to support customers 10 who seek innovative CNG, LNG, and RNG energy solutions; and 11 (5) demonstrate that the level of Gas Supply and Development 12 area operations and maintenance ("O&M") expenses 13 in the company's 2024 test year is reasonable and prudent. I will 14 also explain the company's proposed Minimum Volume Commitment 15 Gas Transportation Agreement. 16 17 Q. Did you prepare an exhibit to support your prepared direct 18 testimony? 19 20 Yes. Exhibit No. LR-1, entitled "Exhibit of Lew Rutkin, Jr." 21 Α. prepared under my direction and supervision 22 was and accompanies my prepared direct testimony. The contents of my 23 exhibit were derived from the business records of the company 24

4

and are true and correct to the best of my information and

	Ì		
1		belief. It consists	of these four documents:
2			
3		Document No. 1	List of Minimum Filing Requirement
4			Schedules Sponsored or Co-sponsored by
5			Lew Rutkin, Jr.
6		Document No. 2	Articles on benefits of CNG, LNG, and RNG
7		Document No. 3	Peoples' RNG Florida Trend Article
8		Document No. 4	Capital Projects Summary
9			
10	PEOP	LES' DISTRIBUTION SYS	ТЕМ
11	Q.	Describe the system	o of distribution pipeline, contracted
12		transportation capac	city, and supply arrangements used by
13		Peoples to serve its	customers.
14			
15	Α.	Peoples receives	natural gas from the Florida Gas
16		Transmission ("FGT"), Gulfstream, Southern Natural Gas
17		Company ("SONAT"),	Sabal Trail interstate, and SeaCoast
18		intrastate pipeline	s and distributes that gas to its
19		customers using a dis	stribution system consisting of gas mains,
20		laterals, and servic	e lines, and ancillary equipment such as
21		meters, regulators,	and pressure monitoring equipment.
22		Peoples had approxima	ately 14,900 miles of gas mains in service
23		as of December 31, 2	022.
24			
25		The company purchase	es gas (the commodity) at market prices

from dozens of suppliers, brokers, and marketers and ensures 1 2 that it has adequate interstate and intrastate transportation capacity to deliver the gas it purchases to customers on its 3 system. Peoples ensures that it has enough distribution 4 pipeline capacity so customers that purchase gas commodity 5 directly from suppliers, brokers, or pool managers, and 6 transportation capacity from interstate intrastate 7 or pipelines, can receive the gas they buy at delivery points on 8 the company's distribution system. Ensuring that Peoples has 9 adequate gas supply and transportation capacity is 10 an important function of the Gas Supply and Development team. 11 The team works with the company's Operations and Engineering 12 teams to monitor projected and actual demand, pipeline 13 pressures and other operating information to ensure Peoples 14 can serve our customers. 15 16 Q. How does the company manage its gas supply and transportation 17 capacity arrangements to benefit customers? 18 19 20 Α. The Gas Trading and Transportation group in Peoples' Gas Supply and Development team develops and executes strategies 21 that: (1) lower the overall gas supply costs to our customers 22 and (2) optimize our pipeline transportation agreements to 23 manage risks related to extreme weather events and high gas 24 25 supply prices. The trading group continuously evaluates ways

to mitigate risk exposure to fuel supply, transportation, and 1 pricing changes that may adversely affect our customers. The 2 company's diverse pipeline transportation portfolio, and our 3 working relationships with large shippers, enable Peoples to 4 meet growing customer demand in a safe and reliable manner, 5 even during extreme weather events, periods of commodity 6 price volatility, and when operational challenges occur. 7 8 does the company identify the need to expand Q. 9 How its distribution system or pipeline transportation capacity? 10 11 In two primary ways. Peoples works with real estate developers 12 Α. the ensure that company install qas distribution 13 to facilities to meet expected demand from residential and small 14 commercial customers and the Gas Supply and Development team 15 works with Large Customers and those seeking to use or develop 16 CNG, LNG, and RNG to plan for and meet the demand in these 17 market segments. Both teams collaborate with our engineering 18 team led by company witness Christian C. Richard to plan the 19 most efficient way to expand our system to meet customer 20 for supply and transportation arising from 21 demand all customer classes. I will discuss the expansion of 22 our facilities to meet Large Customer demand later in my direct 23 testimony. Witness Richard describes the company's planning 24 25 processes in his direct testimony.

	1	
1	Q.	How many Large Customers does Peoples serve?
2		
3	A.	As of December 31, 2022, Peoples served 405 Large Customers
4		which includes 53 industrial and power generation customers.
5		By December 31, 2024, Peoples expect to serve approximately
6		415 Large Customers, including 61 industrial and power
7		generation customers. The company considers our Large
8		Customer group to include customers that take service under
9		our GS-4, GS-5, WHS, SIS, IS, ISLV, and CIS rate schedules or
10		pursuant to special contracts authorized by the Commission.
11		
12	Q.	Is Large Customer demand for natural gas growing in Florida?
13		
14	A.	Yes. As company witnesses Dr. Richard K. Harper and Helen J.
15		Wesley explain in their direct testimonies, Florida's
16		population growth and economic success has been remarkable,
17		especially over the past few years. Customer interest in
18		sustainable and renewable energy continues to grow and has
19		expanded beyond solar. Although natural gas prices recently
20		have been volatile, the abundant supply of domestic natural
21		gas has reduced the cost of natural gas well below levels a
22		decade ago and has made the United States a major exporter of
23		natural gas. The price of natural gas and its clean energy
24		attributes has made natural gas a cost-effective and
25		environmentally friendly alternative to coal, diesel, heavy

	1	
1		oil, and propane. As of February 28, 2023, as posted on the
2		CME Group's website, the average natural gas price for all
3		future contract months through December 2023 was \$3.27/MMBtu.
4		The price of crude oil and propane were \$12.96/MMBtu and
5		\$9.56/MMBtu respectively as posted on the CME Group's
6		website. In other words, natural gas is currently 65 percent
7		less expensive than the closest alternative. These factors
8		have increased demand for natural gas from Peoples' Large
9		Customers.
10		
11	LARG	E CUSTOMER REVENUE FORECASTING
12	Q.	Please describe how Peoples forecasts therms and base revenue
13		for Large Customers.
14		
15	A.	Forecasting therms for base revenues for Large Customers is
16		a joint effort by the company's Gas Supply and Development
17		team and Finance department. This portion of the company's
18		overall revenue forecast does not require economic modeling
19		and regression techniques like those used by company witness
20		Eric Fox for residential and small commercial customers.
21		
22		Rather, since a large volume of demand is concentrated in a
23		small number of Large Customers, the company develops its
24		Large Customer demand and revenue forecast by examining prior
25		and expected usage on a customer-by-customer basis. As part

	1	
1		of this process, members of our Gas Supply and Development
2		team communicate with our Large Customers about their planned
3		natural gas usage and transportation needs for the budget
4		period and beyond. Peoples uses customer-specific projected
5		usage and applicable rates and charges to forecast revenues
6		for the customers taking service under our GS-4, GS-5, WHS,
7		SIS, IS, ISLV and CIS rate schedules, or service pursuant to
8		a special contract.
9		
10		The company includes therms and revenue projections for new
11		Large Customers in our financial forecasts based on the
12		specific service characteristics of the new customer,
13		including projected demand, and the in-service date of any
14		facilities being built to serve a new customer.
15		
16	Q.	Did Peoples use the process described above to forecast
17		revenues from Large Customers in the 2024 test year?
18		
19	A.	Yes. The projected revenues from Large Customers in 2024 are
20		shown on MFR schedule G-2, page 8, which I co-sponsor with
21		Peoples' witness Rachel B. Parsons.
22		
23	Q.	Describe how Peoples prepares the off-system sales forecast?
24		
25	A.	The amount of off-system sales ("OSS") net revenue budgeted

1		
1		for 2024 at approximately \$2.5 million projection was based
2		on historical OSS net revenues. Although in 2022, Peoples had
3		experienced a significant increase in revenues due to
4		favorable natural gas price spreads and higher market demand
5		conditions. These factors resulted in a \$3.1 million increase
6		above the budgeted \$1.4 million margin to the bottom line.
7		OSS revenues for 2024 are expected to moderate due to lower
8		natural gas prices and less favorable market conditions.
9		
10	LARG	E CUSTOMER SYSTEM EXPANSION AND CAPITAL PROJECTS
11	Q.	How does Peoples determine the need to expand its distribution
12		system to serve Large Customers?
13		
14	A.	The company's internal need determination process for Large
15		Customer expansions begins with communications between
16		members of our Gas Supply and Development team and existing
17		or potential new Large Customers. Our Gas Supply and
18		Development team members routinely communicate with existing
19		and potential new Large Customers to understand whether they
20		can benefit by: (1) building a new facility that uses natural
21		gas, (2) converting existing manufacturing and industrial
22		processes to utilize natural gas, or (3) expanding their
23		existing use of natural gas. Our Gas Supply and Development
24		team members often work with local economic development

industrial businesses for location or relocation within a local area.

1

2

3

18

Once Peoples understand what a Large Customer needs or wants, 4 the Gas Supply and Development team works with Peoples' 5 operations and engineering teams to determine whether the 6 increased customer demand can be served by existing capacity 7 of our distribution facilities or whether the company needs 8 to construct new distribution infrastructure (considering 9 sufficient upstream transportation capacity) to serve the 10 customer. It also considers the impact of residential and 11 small commercial growth in the area. The key issue in this 12 evaluation is whether the company's existing infrastructure 13 and transportation arrangements can safely and reliably 14 deliver the forecasted volumes and pressures of gas to the 15 customer without impairing safe and reliable service to our 16 17 existing customers.

19 If the company can serve the Large Customer's needs with 20 existing distribution infrastructure, Peoples will offer to 21 serve the customer pursuant to the applicable rate schedule 22 and regulations in our tariff. If Peoples must build new 23 distribution infrastructure to serve the Large Customer, 24 members of our Gas Supply and Development team collaborate 25 with the company's engineering team to evaluate the options

for building new infrastructure, identify the most costeffective way to meet the demand, and develop cost estimates to determine whether the company should offer service under an existing rate schedule or standard contract, or alternatively, enter a special contract with the Large Customer.

The processes described above occurs in concert with the 8 company's overall process of monitoring its distribution 9 system for changes in volumes and pressures, planning to serve 10 forecasted peak demand, complying with safety 11 new requirements, and identifying projects to improve overall 12 system reliability, resiliency, and efficiency ("RRE"). This 13 overall planning process is detailed by witness Richard in 14 his prepared direct testimony. 15

17 Q. How does the general body of ratepayers benefit from the18 addition of Large Customer loads?

19

16

1

2

3

4

5

6

7

A. Large Customers generate annual throughput of at least 21 250,000 therms, which is equivalent to the annual throughput 22 of approximately 1,000 residential customers. This additional 23 load broadly results in increased system utilization, thus 24 bringing scale benefits to every capital dollar spent by 25 spreading capital costs over larger billing determinants and

thus lowering fixed costs for all rate payers. 1 2 What major capital projects has the company constructed to 3 Q. serve Large Customers since its last general base rate 4 proceeding? 5 6 7 Peoples has constructed several major capital projects for Α. Large Customers since its last general base rate proceeding, 8 including the FGT to Big Bend Lateral. As part of this 9 project, the company constructed approximately nine miles of 10 transmission pipeline to provide additional 11 qas transportation capacity to Tampa Electric at its Big Bend 12 Power Station. The total cost of the project is being 13 recovered by Peoples from Tampa Electric using a distribution 14 that recovers Peoples' revenue requirement on a 15 rate levelized basis over the life of the contract. This rate base 16 addition was prudent, because it was needed by our customer, 17 was constructed in a cost-effective manner, and is supported 18 by customer specific revenues. 19 20 Is the company planning major projects to Large Customers for 21 Q. periods beyond the 2024 test year? 22 23 Α. The is planning to 24 Yes. company construct pipeline 25 infrastructure facilities to enable the transportation of

capacity from the FGT pipeline in northeast Florida to an LNG 1 facility in the Jacksonville area, that serves the marine 2 industry and others. This project, which Peoples call the FGT 3 to the Jacksonville Export Facility ("JEF") Project, is 4 expected to be under contract by the end of the second quarter 5 of 2023, under construction by the third quarter of 2024, and 6 in-service by the third quarter of 2025, which is later than 7 the company projected in our 2023 and 2024 capital budgets. 8 In addition, the cost estimates for the project in the initial 9 budgets have changed. However, due to its size and the length 10 of time it will take to build, the project will be eligible 11 to accrue an Allowance for Funds Used During Construction 12 ("AFUDC") and the capital cost will not be included in the 13 company's rate base calculation for the 2024 test year. This 14 project is a clear example of how our natural 15 qas infrastructure can enable the cost-effective and carbon-16 friendly use of natural gas to fuel the marine industry for 17 years to come. 18 19

20 INVESTING IN INNOVATION AND CLEAN ENERGY SOLUTIONS

Is the way customers think about and use natural gas evolving? 21 Ο. 22 Yes, natural gas has essentially replaced coal, diesel, and 23 Α. heavy oil as the fuel choice for electric generators in 24 25 Florida. CNG and LNG have become increasingly popular as

alternative ways to fuel motor vehicle fleets and marine vessels. The abundant, low cost of domestic natural gas and existing natural gas infrastructure have helped position the United States as a significant exporter of natural gas to countries around the world.

1

2

3

4

5

6

20

In addition, environmental concerns have driven corporate 7 commitments to reduce greenhouse gas emissions across their 8 value chain and increased customer interest in innovative, 9 Florida-sourced, carbon-friendly renewable energy solutions 10 like RNG. As explained in witness Wesley's direct testimony, 11 Peoples is committed to advancing the growth of RNG, LNG, and 12 CNG because: (1) our customers value sustainability and 13 environmental stewardship, (2) sustainable natural 14 qas service is important to the future of Florida, and (3) it is 15 simply the right thing to do. Offering service to support 16 LNG, CNG, and RNG enables Peoples to lead and participate in 17 a cleaner energy future for Florida. These solutions are cost 18 effective and make an immediate impact on emission levels. 19

Q. What are the environmental benefits of CNG, LNG, and RNG?
A. LNG and CNG use for transportation, results in lower emissions (SO_x, NO_x, and greenhouse gases) compared to fuel oil or diesel. RNG facilities capture and clean methane that would

	1	
1		have ordinarily been emitted to the atmosphere from
2		landfills, wastewater treatment facilities or livestock
3		farms, and conditions this potentially environmentally
4		hazardous waste product into pipeline quality natural gas and
5		transports it for end-use via a pipeline system. Document No.
6		3 in my exhibit contains a collection of articles explaining
7		the environmental benefits of CNG, LNG, and RNG.
8		
9	COMP	RESSED NATURAL GAS
10	Q.	What role does CNG play in Florida?
11		
12	A.	CNG is growing in popularity as a safe, alternative fuel for
13		fleets of vehicles. Owners and operators of large motor
14		vehicle fleets in Florida are turning to CNG as an affordable
15		and sustainable way to power their vehicles - especially mass
16		transit buses, garbage collection trucks and large trucks.
17		The Jacksonville Transportation Authority plans to convert a
18		large portion of its fleet to CNG by 2023. Major metropolitan
19		transit agencies are expanding their use of CNG. Growth in
20		the CNG market is being driven by the affordability of natural
21		gas, the reliability of natural gas via underground
22		pipelines, the availability of proven gas compression and
23		natural gas engines, and the attractiveness of CNG to entities
24		that seek cost-effective ways to achieve sustainability and
25		carbon reduction goals. The company's sales to CNG filling

	I.	
1		stations measured in therms grew 2.1 percent from 2020 to
2		2021, and 7.7 percent from 2021 to 2022.
3		
4	Q.	How does Peoples serve customers who seek CNG?
5		
6	A.	Peoples currently serves approximately 60 CNG filling
7		stations in Florida. The company owns and operates one CNG
8		facility that provides CNG services for the City of Orlando's
9		refuse trucks. Projects to serve new CNG customers benefit
10		the company and its customers by increasing the throughput of
11		natural gas through the company's system, which in turn
12		increases the volume of gas over which the company's fixed
13		costs can be recovered when setting rates. The company
14		invested about \$1.0 million dollars in 2022 to serve new CNG
15		stations and expects to add new CNG customers in 2023 and
16		2024. It is difficult to predict when CNG customers will seek
17		service from Peoples, and most of them can be served with
18		existing infrastructure, so the company's 2023 and 2024
19		financial forecasts do not include any capital expenditures
20		specifically for serving new CNG customers. Peoples intends
21		to continue to support local governments, motor vehicle fleet
22		owners, and CNG providers as they seek to develop CNG stations
23		and convert vehicle fleets from gasoline or diesel to CNG.
24		
25	LIQU	IFIED NATURAL GAS

2

ο.

What role does LNG serve in Florida?

Α. LNG is quickly becoming very important to Florida's maritime 3 industry for powering vessels (including container ships and 4 the cruise ship industry) and as a cost-effective way to 5 export natural gas around the world. Nine cruise ships that 6 will be fueled by LNG are expected to be served from Florida 7 ports by 2027, and five of those are already in service and 8 operate out of Florida ports. This represents a substantial 9 capital investment in the order of approximately \$1.0 billion 10 per vessel by the maritime industry to allow for the 11 conversion of these vessels to use LNG. The peninsular shape 12 of Florida, its geographic location, and the significant and 13 growing water-borne shipping activities operating from 14 Florida's numerous deep-water, high-volume ports make our 15 state attractive for LNG providers. 16

17

The aerospace industry is shifting to more sustainable fuels 18 and LNG represents an excellent choice. Space Florida is at 19 the center point for the use of LNG as an aerospace fuel. The 20 space industry has plans to power launch vehicles with LNG 21 for space missions due to its high energy content. With the 22 increase in launches from the space industry, fuel sources 23 are needed nearby to support efficient refueling at launch 24 25 sites.

Consequently, because LNG is a carbon friendly alternative 1 2 and provides environmental and economic benefits to customers using it, demand for pipeline infrastructure 3 and LNG facilities to support the economic development of Florida's 4 LNG market is growing. LNG export, marine, aerospace, and 5 rail sectors are developing markets for Florida and LNG. 6 7 How does Peoples serve customers who operate LNG facilities? 8 Q. 9 Peoples currently provides natural gas to two operating LNG Α. 10 facilities in Jacksonville, and both facilities plan to 11 expand over the next few years. The company supports these 12 customers by providing gas distribution facilities that 13 deliver industrial quantities of natural gas. Peoples has an 14 LNG service tariff, but the LNG tariff excludes liquefaction 15 services. In most instances, Peoples will be a distribution 16 infrastructure provider to LNG and the company is 17 not proposing to change the liquefaction restriction in its LNG 18 tariff 19 in this proceeding. LNG creates long-term infrastructure for the State of Florida resulting in direct 20 investment in Florida, high-paying local jobs, and promoting 21 economic development in the state. Peoples will continue to 22 support the growing demand for LNG to supply marine and other 23 industries, including natural gas exports to other parts of 24 25 the world. The availability and expansion of natural gas

distribution systems in Florida, including Peoples, enables 1 2 the market development of LNG which produces further economic opportunities for our State. 3 4 5 RENEWABLE NATURAL GAS ο. What is renewable natural gas? 6 7 RNG is a natural by-product of above-ground decomposing 8 Α. waste, and contrasts with traditional natural gas that was 9 formed underground from decomposing materials over long 10 periods of time. When organic waste from farms, landfills, 11 and wastewater facilities decomposes, it releases methane, a 12 powerful greenhouse gas, into the atmosphere. Naturally 13 occurring methane (CH_4) and carbon dioxide (CO_2) emissions 14 from energy and anthropogenic waste are two of the largest 15 contributors to climate change in the United 16 States. According to the United States Environmental Protection 17 Agency, methane emissions make up about 10.9 percent of the 18 human-caused greenhouse gas (GHG) emissions in the United 19 States. 20 21 How do RNG projects work? Q. 22 23 RNG projects: capture methane from landfills, livestock Α. 24 25 farms, and wastewater treatment plants; remove the harmful

constituents; condition the natural gas to gas pipeline 1 quality specifications; and inject it into a pipeline system 2 for consumption by natural gas customers. These projects can 3 be considered carbon neutral or carbon negative because they 4 take methane that otherwise would have been emitted into the 5 atmosphere and create clean natural gas which can be injected 6 into Florida's pipeline system. RNG is unique as a fuel source 7 because it simultaneously reduces greenhouse gas (GHG) 8 emissions from both methane and carbon dioxide on a net basis. 9 10 Q. What role can RNG play in the energy future for Florida? 11 12 RNG can be an important part of a sustainable, reliable, and Α. 13 affordable energy future for Florida and can provide real 14 benefits. 15 16 Rather generating out-of-state jobs to than extract 17 traditional natural gas and deliver it to Florida, 18 RNG projects developed in Florida are local investments that 19 create local jobs and promote economic development 20 in Florida, not elsewhere. 21 22 RNG can contribute diversity to the state's fuel portfolio, 23 providing Floridians with a local fuel source that displaces 24 25 natural gas that would otherwise be supplied from outside the

state. Having localized and distributed RNG supply increases the resiliency of Florida's natural gas distribution system and mitigates the risks associated with potential pipeline or upstream supply disruptions.

RNG is a natural complement to solar and other renewable 6 energy options like wind. These renewable 7 options are intermittent energy sources dependent 8 upon weather conditions, so RNG can be used to generate electricity and 9 maintain the reliability of the electric supply system when 10 the weather or time of day is not favorable for other 11 renewable options. 12

14 RNG can also bring added reliability and resiliency to 15 underserved or hard-to-serve rural areas because it can be 16 sourced and produced locally.

18 **Q.** How will Peoples support the development of RNG in Florida?

19

17

13

1

2

3

4

5

Α. Peoples' size, the resources available to it, the expertise 20 its team members, and the size and reach of 21 of its distribution system uniquely position Peoples to support the 22 growth of RNG in Florida. The statewide reach of the company's 23 existing distribution system is landfills, 24 qas near 25 wastewater treatment plants, and livestock farms that are

potential RNG production sites. Peoples is actively working 1 2 with RNG developers and facility owners to evaluate RNG potential at sites throughout the state. The company is making 3 investments to support RNG using our renewable natural gas 4 tariff Rate Schedule Renewable Natural Gas Services ("RNGS"). 5 6 7 What investments has Peoples made in RNG? Q. 8 Peoples is investing approximately \$62.0 million to support 9 Α. or construct three of the first operating RNG facilities in 10 Florida, namely New River RNG, Brightmark RNG and Alliance 11 Dairies RNG. A general description and illustration of the 12 company's RNG activities are included in Document No. 4 of my 13 14 exhibit. 15 When will these three RNG projects be in-service? 16 ο. 17 Absent unforeseen circumstances, Peoples expects these three Α. 18 projects to be in service by the time this rate proceeding 19 goes to final hearing. Once in service, these projects will 20 generate enough RNG to serve approximately 40,000 residential 21 customers, or approximately ten percent of the company's 22 residential customers. 23 24 Are the three RNG projects the same? 25 Q.

	1	
1	A.	No. The projects are different and reflect the suite of
2		services Peoples can provide to support RNG development. Two
3		of the projects, Brightmark and New River, which I discuss
4		later, use the company's Rate Schedule RNGS and cost of
5		service pricing to support the efforts of two RNG developers.
6		
7		Alliance Dairies is a unique project between a dairy owner
8		and Peoples, under which Peoples has made rate base
9		investments in RNG facilities and will recover its capital
10		investment through a revenue-sharing arrangement with the
11		farmer that monetizes the environmental attributes arising
12		from the project. I will explain each of these projects in
13		more detail.
14		
15	NEW	RIVER RNG PROJECT
16	Q.	Please describe the New River project.
17		
18	A.	The New River RNG project was developed under the company's
19		RNG tariff and provides cost of service-based recovery to
20		Peoples for the facilities required to transport RNG produced
21		and conditioned at the New River landfill into Peoples'
22		pipeline system. Peoples will test the RNG to be produced by
23		the landfill to ensure that it meets pipeline quality
24		standards before it is injected into our gas distribution
25		system and then on to the FGT interstate pipeline. Peoples

expects the peak daily amount of RNG to be transported through 1 2 our system from New River will be equivalent to the daily natural gas demand of approximately 30,000 residential 3 customers. 4 5 Q. Please describe the contract that governs the New River 6 7 project. 8 Α. The Renewable Natural Gas Services Agreement ("RNGSA") that 9 governs the relationship between the operator of the New River 10 RNG conditioning facility, Opal Fuels, is a cost-of-service 11 agreement which fully recovers the investment by Peoples over 12 a 20-year term. The agreement includes guarantees and firm 13 commitments by Opal Fuels to meet the full revenue 14 requirements of the project. Peoples will not 15 own the environmental attributes generated by the project; they will 16 be owned by the developer, who can market the environmental 17 attributes at its discretion. Opal Fuels will own the title 18 to the gas produced at the facility and will sell it in the 19 open market. 20 21 What is the projected in-service date for the New River 22 Q. project? 23 24 The total capital investment made by Peoples for the New River 25 Α.

1		project is approximately \$8.2 million. The project is in-
2		service, operating and transporting RNG.
3		
4	Q.	Is the company's investment in facilities to serve the New
5		River RNG facility prudent?
6		
7	А.	Yes. The company's New River Project RNG is prudent. It was
8		constructed to meet a specific customer need and the revenue
9		requirement associated with the project will be recovered
10		over the life of the contract via payments from the customer.
11		Although the RNG generated by the project will not be owned
12		by Peoples, the New River RNG project will generate the
13		environmental, resiliency, and other RNG benefits previously
14		described in my direct testimony.
15		
16	BRIG	HTMARK RNG PROJECT
17	Q.	Please describe the Brightmark RNG project.
18		
19	A.	The Brightmark RNG project was developed under Peoples' RNG
20		tariff and is composed of RNG collection, conditioning, and
21		transportation facilities required to transport RNG produced
22		and conditioned at the Larson Dairy Farm into the FGT and
23		Florida Southeast Connection interstate pipeline systems.
24		Peoples will test the RNG produced by the project to ensure
25		the gas specifications meet the requirements of each

.

respective interstate pipeline system before injection. 1 2 Peoples expects the peak daily amount of RNG to be transported through our system from Brightmark will be equivalent to the 3 daily natural gas demand from about 8,000 residential 4 customers. Peoples will not own the environmental attributes 5 created by the project; they will be owned by the developer, 6 who can market them at their own discretion. Brightmark will 7 own title to the gas produced at the facility and will sell 8 it in the open market. 9

- Q. Please describe the contract that governs the Brightmark RNG
 project.
- 13

10

14 Α. The RNGSA between Peoples and Brightmark, a Chevron-backed developer, is a cost-of-service agreement that fully recovers 15 revenue requirement associated with the company's 16 the investment in the project over a 15-year term. Under the 17 contract, Brightmark will construct, and Peoples will 18 purchase, the digester, biogas conditioning equipment, and 19 RNG transportation facilities necessary collect, 20 to condition, transport and inject the RNG from the project and 21 Peoples will charge Brightmark a levelized, cost of service-22 based rate over the life of the contract. Brightmark is 23 responsible for the operation and maintenance of 24 the 25 digester, biogas collection line and biogas conditioning

	1	
1		equipment. Peoples will retain ownership and be responsible
2		for the O&M expense of the RNG transportation facilities
3		associated with the project during and after the term of the
4		agreement. The agreement includes guarantees and a firm
5		commitment by Brightmark to pay the full revenue requirements
6		of the project.
7		
8	Q.	What is the total capital investment and projected in-service
9		date for the Brightmark RNG project?
10		
11	A.	Including spend from 2021, the total capital investment made
12		by Peoples for the Brightmark project is expected to be
13		approximately \$42.7 million. Absent unforeseen circumstances,
14		the project is estimated to be in service during the second
15		quarter of 2023.
16		
17	Q.	Has Peoples proposed a special depreciation rate for the RNG
18		facilities associated with the Brightmark project?
19		
20	A.	Yes. Peoples filed a petition with the Commission on December
21		15, 2022, seeking approval of a depreciation rate with a 15-
22		year life for use with the Brightmark RNG assets. The petition
23		was assigned Docket No. 20220212-GU and appears to be on a
24		procedural schedule that will run parallel to this case.
25		

Why did the company propose a 15-year life for depreciation ο. 1 2 of the Brightmark RNG assets? 3 The company proposed using a 15-year life for these assets to 4 Α. 5 match depreciation cost recovery with the company's revenue stream under the contract, and so the net book value of the 6 Brightmark RNG assets will be zero when the contract expires 7 and title to the RNG assets will be transferred to Brightmark. 8 This proposal honors the matching principle for ratemaking 9 and will prevent the company from recording a loss on the 10 disposition of the assets or having a depreciation reserve 11 deficiency at the end of the term of the agreement. Company 12 witness Dane A. Watson discusses the proposed depreciation 13 rate for the Brightmark RNG assets further in his prepared 14 direct testimony. 15 16 Q. Is the company's investment in the Brightmark RNG project 17 prudent? 18 19 Yes. The company's Brightmark RNG project is prudent. The 20 Α. company's involvement in the project meets 21 а specific customer need and the revenue requirement associated with the 22 project will be recovered over the life of the contract via 23 monthly service charge payments for the Brightmark RNG assets 24 25 and related RNG transportation facilities. Although the RNG

generated by the project will not be owned by Peoples or 1 2 provided by Peoples to its customers, the Brightmark project will generate the environmental, resiliency, and other RNG 3 benefits previously described in my testimony. 4 5 ALLIANCE DAIRIES RNG PROJECT 6 7 ο. Please describe the Alliance Dairies RNG project. 8 Α. As part of the Alliance Dairies RNG project, Peoples has 9 constructed and will own the RNG conditioning, 10 and transportation facilities required to transport RNG produced 11 at the Alliance Dairies Farm into the FGT interstate pipeline 12 system. The RNG produced by the project will be tested by 13 14 Peoples to ensure the gas specifications meet the requirements of FGT's interstate pipeline system before 15 injection into the pipeline system. Peoples expects the peak 16 daily amount of RNG to be transported through our system from 17 the Alliance Dairies Farm to be equivalent to the daily 18 natural gas demand of about 6,000 residential customers. 19 20 Who will own the RNG facilities associated with the project? 21 Q. 22 Alliance Dairies will own the digester and all facilities on 23 Α. the farm side of the digester. Peoples will own the RNG 24 25 conditioning, and transportation facilities on the pipeline

side of the digester and has included that investment in its 1 2 proposed rate base for the 2024 test year. However, as mentioned above, Peoples will recover its capital investment 3 through a revenue sharing arrangement with the farmer that 4 monetizes the environmental attributes of the project. 5 6 7 Who will own the RNG created by the project? Q. 8 Α. Peoples will own the RNG arising from the project and will 9 market the environmental attributes associated with the RNG 10 through a relationship the company has with an environmental 11 attribute broker. The environmental attributes associated 12 with the Alliance Dairies RNG project will essentially be 13 stripped from the "green" RNG and monetized by selling the 14 attributes in an environmental credit market. Peoples will 15 own the resulting "brown gas" for use by its customers. 16 17 Q. What does the company propose to do with the brown gas arising 18 from the Alliance Dairies RNG project? 19 20 The company proposes that the brown gas remaining after the 21 Α. environmental attributes are monetized, be provided 22 to Peoples' gas supply customers through the Purchased Gas 23 Adjustment Cost Recovery Clause ("PGA") at a zero-commodity 24 25 price resulting in immediate savings to all gas supply

customers.

1

2 What impact will the Alliance Dairies RNG project have on the 3 Q. company's revenue requirement for the 2024 test year? 4 5 Α. Even though the investments and expenses of the Alliance 6 7 Dairies RNG project will be included "above-the-line" for ratemaking in the 2024 test year, the value of environmental 8 attributes expected from the project will support the overall 9 revenue requirement of the project in the 2024 test year and 10 beyond. Peoples' witness Parsons will explain this further in 11 her prepared direct testimony. 12 13 14 Q. Please describe the contract that governs the Alliance Dairies RNG project and the structure of payments to Alliance 15 Dairies. 16 17 Peoples has entered into a Biogas Incentives agreement with 18 Α. Alliance Dairies under which Peoples will own the RNG 19 generated by the project as well as the environmental 20 attributes associated with the Alliance Dairies RNG project. 21 Peoples will make monthly payments to Alliance Dairies based 22 on the monetized value of the environmental attributes 23 associated with the RNG. 24 25

The agreement was structured so that revenues from the sale 1 2 of the environmental attributes associated with the RNG created by the project will be Peoples' primary source of 3 cost recovery for its capital investment in the project. The 4 payments by Peoples to Alliance Dairies were structured to 5 ensure Peoples retains a greater percentage of project 6 the company's project costs until 7 revenues are fully recovered. Based on current projections, Peoples expects to 8 recover the full cost of its investment in RNG facilities for 9 the Alliance Dairies RNG project by 2030. The parties adopted 10 this approach to accelerate cost recovery for Peoples and to 11 mitigate any financial risks the project may have on the 12 company's general body of ratepayers. 13 14 What is the total capital investment and projected in-service Q. 15 date for the Alliance Dairies RNG project? 16 17 The total capital investment made by Peoples for the Alliance Α. 18 Dairies RNG project is approximately \$11.0 million, which 19 includes spending in 2021. Absent unforeseen circumstances, 20 the company expects the Alliance Dairies RNG project to be in 21 service by the end of the second quarter of 2023. 22 23 Does the Alliance Dairies RNG project benefit the company's 24 Q. 25 customers?

The project is prudent and benefits the company's Α. Yes. 1 2 customers in several ways. 3 First, as previously mentioned, Peoples proposes that the 4 brown gas remaining after the environmental attributes of the 5 RNG generated by the project have been sold will be provided 6 to Peoples' customers through the PGA at a zero-commodity 7 price. Since the cost of the Alliance Dairies RNG facilities 8 owned by Peoples will be recovered via revenue from the sale 9 of environmental attributes, Peoples' customers will 10 essentially receive the brown gas from the project for free. 11 The company expects the annual commodity value of the Alliance 12 Dairies brown gas to be approximately \$396,000 every year 13 assuming the market value of traditional natural gas is 14 \$3.00/MMBtu. 15 16 Second, the projected revenue stream from the sale of the 17 environmental attributes will support the revenue requirement 18 for the project in the 2024 test year and beyond. This is 19 forecasted to be true even though the investments and expenses 20 of the Alliance Dairies RNG project will be included "above 21 the line" for ratemaking in the 2024 test year. 22 23 Third, the project will allow the company's customers to 24 25 participate in an RNG project that will deliver sustainable,

carbon-negative, pipeline-quality gas produced and distributed in Florida, that can be used in homes and businesses.

Fourth, because the RNG from Alliance Dairies will be produced 5 in Florida, it can be delivered to customers in Florida 6 without paying the interstate transportation charges needed 7 to deliver traditional natural gas purchased out of state 8 into Florida. If the company had to purchase interstate 9 transportation capacity to deliver an equivalent amount of 10 traditional natural gas from out-of-state to Peoples' system, 11 the annual cost would be approximately \$93,000, which 12 represents an avoided cost benefit to Peoples' customers. 13

Fifth, the company's customers will benefit because Peoples' involvement in the project will provide the company with valuable experience operating an RNG facility for the purposes of potentially offering add-on renewable products to all customers in the future.

20

23

14

1

2

3

4

Q. How does the Alliance Dairies RNG project mitigate risks to
the company's general body of ratepayers?

24 A. Whenever the company builds facilities to serve new Large
 25 Customers or greater demand from an existing Large Customer,

it faces a risk that the customer will go out of business 1 2 before the company gets full cost recovery of its investment to serve the customer. The significance of this risk is a 3 function of numerous factors, including general business 4 conditions, market forces impacting the specific industry in 5 which the customer operates, and the long lives used to 6 calculate depreciation rates for public gas utilities like 7 Peoples. 8 9 The risks associated with the Alliance Dairies RNG project 10 are modest and have been mitigated by the design of the 11 transaction. 12 13 First, the company's total investment in the project is 14 approximately \$11.0 million, which is modest by utility 15 project standards. 16 17 Second, the company is not constructing or owning the 18 digester, which is one of the more expensive components of 19 the project. 20 21 Third, the company has performed due diligence on Alliance 22 Dairies and has found it to be one of the most professionally 23 operated dairies in Florida, and if the growing base of 24 25 Florida consumers continue to drink milk, the risk of major

market changes that would put the dairy out of business seems 1 2 remote. 3 Fourth, the revenue payments under the contract have been 4 designed in favor of Peoples in the early years of the 5 contract to promote full cost recovery by Peoples 6 in approximately seven years, which is a short period by 7 traditional utility standards. 8 9 TEST YEAR OPERATIONS AND MAINTENANCE EXPENSES 10 11 Q. What amount of Gas Supply and Development O&M expense was incurred in 2022? 12 13 14 Α. The total O&M expenses attributable to base rates in 2022 was \$2.6 million. This total amount is primarily reflected in the 15 amounts for FERC Accounts 920 and 921 shown on MFR schedule 16 G-2, page 17. 17 18 What are the projected O&M expenses for your area in 2023 and 19 Q. 2024? 20 21 The totals in 2023 and 2024 are \$2.8 million and \$3.6 million, Α. 22 respectively. The distribution of these amounts is primarily 23 within the amounts for FERC Accounts 920 and 921 shown on MFR 24 schedule G-2, page 17. 25

	Ì	
1	Q.	Why is the total projected amount of 2024 O&M expenses for
2		your area higher than the actual amount in 2022?
3		
4	A.	The total in 2024 is \$1.0 million higher than in 2022.
5		Approximately \$600,000 of this increase is labor costs that
6		were budgeted on a trended basis as described by company
7		witness Donna L. Bluestone in her direct testimony. The
8		remainder of the increase is not trended labor costs.
9		
10	Q.	Why are not trended labor costs increasing from 2022 to 2024?
11		
12	A.	Most of the O&M expenses incurred in the Gas Supply and
13		Development area are labor related, so our O&M expense levels
14		have been influenced by the need to add personnel to meet
15		Florida's significant growth, and by upward market pressures
16		on labor and wage rates.
17		
18		The company has expanded Gas Supply and Development's
19		responsibilities to include: (1) enhancing the trading and
20		transportation group to manage our system of gas supply and
21		transportation; (2) meet increased gas demand across multiple
22		gas markets, including new pipeline development to serve end
23		users in RNG, industrials and LNG; and (3) development of a
24		resource planning team to provide forecasting and analytical
25		support to expand our system efficiently and effectively.

Q. Why does the company need to add personnel in the Gas Supply
 and Development Area?

Peoples intends to add new Gas Supply and Development 4 Α. 5 positions in the next couple years, equivalent to six replacement positions in 2023 and two replacement positions 6 and three new positions in 2024, exclusive of any allocations. 7 These positions are listed on MFR G-2, page 19e and are needed 8 so the Gas Supply and Development team can perform its 9 enhanced responsibilities described above, and to help the 10 company respond to the growth of Florida and changing market 11 conditions and customer expectations. Finding qualified 12 persons to fill these positions has been a challenge in the 13 14 current labor market but Peoples has been pleased with our ability to hire talented people so far. The challenges of the 15 current labor market are explained in witness Bluestone's 16 direct testimony and have been experienced in the Gas Supply 17 and Development area. 18

19

3

20 21

22

Q. Why is the level of Gas Supply and Development O&M expenses in the 2024 test year reasonable?

A. The projected O&M expenses are based on current market costs
 with reasonable inflationary adjustments and represent best
 estimates of anticipated O&M expenses in 2024. The additional

	1					
1		team members to be hired in 2023 and 2024 are needed so the				
2		Gas Supply and Development team can continue to support				
3		Peoples' efforts to provide safe and reliable gas system to				
4		its growing customer base.				
5						
6	MINIMUM VOLUME COMMITMENT GAS TRANSPORTATION AGREEMENT					
7	Q.	What new form of agreement is Peoples proposing to add it its				
8		tariff?				
9						
10	A.	As discussed in company witness Karen L. Bramley's direct				
11		testimony, Peoples is proposing to add a new minimum volume				
12		commitment gas transportation form agreement to ensure that				
13		certain industrial and large commercial customers requesting				
14		gas transportation service that need construction of new				
15		mains and/or additional facilities are bound by contract to				
16		use and pay for the transportation service requested. The				
17		proposed changes will protect the general body of ratepayers				
18		and should be approved.				
19						
20	SUMMARY					
21	Q.	Please summarize your prepared direct testimony.				
22						
23	A.	Peoples' customers have the choice to use natural gas or other				
24		alternatives for their energy needs. Our focus on meeting				
25		customer expectations and understanding their daily				

operational and future needs through regular interactions has 1 2 placed us in a position to be the preferred choice for providing affordable and reliable energy. As a result, Large 3 Customers are increasing seeking natural qas as an 4 environmentally beneficial option for power generation, 5 transportation and other direct end-uses. Further, Peoples' 6 Supply and Development activities and costs 7 Gas are reasonable and appropriately position Peoples to meet future 8 Large Customer demand while prudently managing its costs. 9 Peoples is committed to providing safe and reliable service 10 and have reinforced our ability to mitigate the effect of 11 peak pricing on our customers during volatile energy market 12 events, evidenced by the outcome of a significant supply 13 disruption event, Storm Uri in 2021. Our system integrity was 14 maintained throughout the event and did not result in a single 15 service interruption to our customers. 16

Peoples is proud of the work the company is doing to support the development of Florida's economy by making low-cost and clean natural gas accessible to more customers as well as supporting the development of sustainable energy solutions including CNG, LNG, and RNG.

Q. Does this conclude your prepared direct testimony?

25

24

23

17

1		Vot
	A.	Yes.
2		
3		
4		
5		
6		
7		
8		
9		
10		
11		
12		
13		
14		
15		
16		
17		
18		
19		
20		
21		
22		
23		
24		
25		

PEOPLES GAS SYSTEM, INC. DOCKET NO. 20230023-GU WITNESS: RUTKIN

EXHIBIT

OF

LEW RUTKIN, JR.

PEOPLES GAS SYSTEM, INC. DOCKET NO. 20230023-GU WITNESS: RUTKIN

Table of Contents

DOCUMENT NO.	TITLE	PAGE
	List of Minimum Filing Requirement	
1	Schedules Sponsored or Co-sponsored by	46
	Lew Rutkin, Jr.	
	Articles on benefits of CNG, LNG, and	. –
2	RNG	47
3	Peoples' RNG Florida Trend Article	82
4	Capital Projects Summary	83

PEOPLES GAS SYSTEM, INC. DOCKET NO. 20230033-GU EXHIBIT NO. LR-1 WITNESS: RUTKIN DOCUMENT NO. 1 PAGE 1 OF 1 FILED: 04/04/2023

List of Minimum Filing Requirements

Sponsored or Co-Sponsored by Lew Rutkin, Jr.

MFR Schedule	Page No.	MFR Title
C-3	P. 1	Operating Revenues By Month
C-38	P. 4	O & M Benchmark Variance By Function
G-1	P. 23	Historic Base Year + 1 - Construction Budget
G-2	P. 6 (a-f)	Historic Base Year + 1 – Revenues And Cost Of Gas
G-2	P. 8 (a-f)	Projected Test Year - Revenues And Cost Of Gas
G-2	P. 17	Projected Test Year - Calculation Of Admin. And General Expenses
G-2	P. 19a	Projected Test Year - Total Expenses
G-2	P. 19e	Projected Test Year - Total Expenses
G-6	P. 1-9	Projected Test Year - Major Assumptions

PEOPLES GAS SYSTEM, INC. DOCKET NO. 20230023-GU EXHIBIT NO. LR-1 WITNESS: RUTKIN DOCUMENT NO. 2 PAGE 1 OF 35 FILED: 04/04/2023



Benefits of RNG: Improved Waste Management, Climate Change Mitigation, and a More Environmentally Responsible and Sustainable Circular Economy

The environmental and economic benefits of producing and using renewable natural gas (RNG) span a variety of interrelated categories—including improved waste management, energy decarbonization, GHG mitigation, investment and job creation, energy resilience, improved air and water quality, and the creation of useful byproducts—that combine to promote a circular economy.

- **Improved Waste Management** Investments in RNG are investments in better waste management practices, including collection and digestion of inedible food waste and manure.
- <u>GHC Mitigation</u> Naturally occurring methane (CH₄) and carbon dioxide (CO₂) emissions from energy and anthropogenic waste are two of the largest sector contributors to climate change in the U.S.¹ RNG has a unique role to play because of its ability to simultaneously reduce greenhouse gas (GHG) emissions from both sectors.
- <u>Energy Decarbonization</u> Because RNG can be deployed to produce electricity, displace conventional natural gas or produce hydrogen, displacing fossil fuels with RNG allows for decarbonization across multiple parts of the energy system, while supporting greater consumer choice today and in the future.
- **Local Investment** RNG projects attract millions of dollars in capital investment, and provide direct funding, revenue generation, and cost savings to farmers and local governments.
- **Job Creation** RNG creates domestic, clean energy sector jobs in construction, operations, maintenence, manufacturing and engineering, especially for people with previous experience in energy-focused industries.
- <u>Energy Resilience</u> RNG provides reliable, sustainable, and dispatchable energy when there is a power outage, as exemplified through its use in microgrids² to support essential services for food storage, airports, universities, hospitals, and other mission critical facilities.
- Improved Air Quality RNG mitigates the nitrogen oxides (NOx) and particulate matter (PM) that cause smog, offering significant air quality improvements compared to fossil fuel energy alternatives.^{3,4}
- **Improved Water Quality** RNG projects control nitrogen, phosphorus, and pathogens associated with waste, preventing runoff and contamination of water resources.
- <u>Useful Products</u> Producing RNG creates valuable agricultural inputs from waste, helping to grow a more environmentally responsible and sustainable circular economy.

³ US EPA, "Renewable Natural Gas."

⁴ Advanced Clean Tech News, "RNG is the Fast Track to Cleaner Air in California."



RNG Coalition | 1017 L Street, #513, Sacramento, CA 95814

¹ U.S. EPA, "Greenhouse Gas Emissions - Overview of Greenhouse Gases."

² Microgrid Knowledge, "How RNG and big energy consumers are changing the microgrid proposition."

PEOPLES GAS SYSTEM, INC. DOCKET NO. 20230023-GU EXHIBIT NO. LR-1 WITNESS: RUTKIN DOCUMENT NO. 2 PAGE 2 OF 35 FILED: 04/04/2023



RNG Promotes Improved Waste Management

Waste is an inevitable by-product of human activity. Decomposing organic wastes naturally release a methane-laden "biogas"; capturing that biogas to to make clean-burning, high-value RNG incentivizes a more thorough and holistic management of organic waste.

- World Bank projects the total volume of solid waste to grow 69% by 2050.⁵
- Total feedstocks available for sustainable RNG production are projected to grow 40% by 2040 according to the International Energy Agency.⁶
- A significant portion of the biogas produced by decomposting organic wastes—and the methane it contains—will vent into the atmosphere unless it is collected and destroyed by:
 - o Combustion at a flare, which has no productive benefit, or
 - o Consumption of RNG, when deployed as a productive energy product, like fuel, heat, electricity, hydrogen, or a clean-chemical feedstock.⁷

Investments in RNG are investments in better waste management practices, including collection and digestion of inedible food waste and manure to produce energy.

RNG Helps Mitigate GHG Emissions

By producing RNG from food waste, municipal solid waste, wastewater, and manure, naturally occurring methane emissions are captured, converted into renewable energy, and destroyed in productive consumption.

- CO₂ emissions from energy production and methane emissions from anthropogenic waste are two of the largest sector contributors to climate change in the U.S.⁸ Reduction of GHG emissions from both sectors at once makes RNG a unique, multi-benefit energy resource.
- Life Cycle Accounting (LCA) measures all emissions from the production, transportation, distribution and consumption of a fuel. Depending on the waste it's produced from, the Carbon Intensity (CI) of RNG ranges from a 50%+ reduction compared to diesel fuel or conventional natural gas to significantly carbon-negative (producing the fuel prevents more emissions than come from using it).⁹ RNG represents a significant GHG benefit compared to conventional fuels.
- RNG is composed of biogenic carbon. This means that any carbon emissions released from the end use of RNG are already part of a sustainable natural cycle.¹⁰
- Under current GHG reporting protocols, CO₂ emissions from RNG are treated as *carbon neutral*.¹¹ Corporate RNG consumers achieve 100% reduction in Scope 1 CO₂ emissions.
 - RNG with a CI score better than zero (carbon negative) due to upstream methane reductions can achieve additional GHG benefits outside of Scope 1

¹¹ WRI. (2004, March). <u>The Greenhouse Gas Protocol: A Corporate Accounting and Reporting Standard</u>.



RNG Coalition | 1017 L Street, #513, Sacramento, CA 95814



⁵ Kaza et al. (2018). What a Waste 2.0: A Global Snapshot of Solid Waste Management to 2050.

⁶ IEA. (2020, March). <u>Outlook for Biogas and Biomethane</u>.

⁷ Myhre et al. (2013). <u>Anthropogenic and Natural Radiative Forcing</u> in Climate Change 2013: The Physical Science Basis. Contribution of Working Group I to the Fifth Assessment Report of the Intergovernmental Panel on Climate Change.

⁸ U.S. EPA, <u>"Greenhouse Gas Emissions – Overview of Greenhouse Gases."</u>

⁹ Argonne National Laboratory, "<u>Renewable Natural Gas for Transportation</u>," 2021.

¹⁰ UC Davis. (2020, August 6). <u>Science & Climate Definitions – Biogenic Carbon.</u>

PEOPLES GAS SYSTEM, INC. DOCKET NO. 20230023-GU EXHIBIT NO. LR-1 WITNESS: RUTKIN DOCUMENT NO. 2 PAGE 3 OF 35 FILED: 04/04/2023



RNG is an Important Part of Energy Decarbonization

Because RNG can be deployed as natural gas, or to produce electricity or hydrogen, its use in place of fossil fuels allows for multi-sector energy system decarbonization while supporting greater consumer energy choices *today*, and in the future as the sustainability economy evolves.

- RNG is a true "drop-in" fuel that requires no changes to existing appliances, including cooktops, furnaces, boilers, natural gas vehicles, or high-heat industrial equipment.
- RNG supports intermittent renewable electricity sources like wind and solar, because it is storable and can be used in dispatchable power generation resources. Scenario modeling by jurisdictions leading the push to electrification shows significant gas demand through 2050,¹² illustrating a clear long-term need for RNG in a wide variety of end uses.
- Renewable gases are a long-term necessity in industrial heating applications, where decarbonization through electrification is unlikely to be technically feasible due to temperature requirements.¹³
 - o In many cases, even where alternatives do exist, renewable gases are the most costeffective decarbonization option on a \$/ton of GHG reduced basis.¹⁴
- The United States could produce as much as 1,425.3 tBtu/yr of RNG by 2040, which is enough RNG to supply *all* current commercial gas demand nationwide, or 75% of current residential demand, or 45% of industrial demand.¹⁵

RNG Brings Investment to Local Economies

The RNG industry has experienced unprecedented growth in recent years, adding nearly 100 new RNG facilities across North America since 2011.

- As of August 2022, there were 276 operating RNG facilities in North America and over 100 additional RNG facilities in development and under construction.¹⁶
- Every new RNG project brings millions of dollars in capital investment to local economies.⁷⁷
 - Municipalities can realize hundreds of thousands (if not millions) of dollars in revenue, and shift risk and operating costs to a third party, through public-private partnerships to convert local waste streams to RNG.¹⁸
- On-farm and municipal digesters can process organic waste from external sources, creating revenue streams not only from the sale of RNG produced from their waste, but also from the service they provide to others.¹⁹

RNG Creates Jobs

RNG creates domestic, clean energy sector jobs in construction, operations, maintenance, manufacturing and engineering.

¹⁹ U.S. EPA. (2020, August 18). <u>The Benefits of Anaerobic Digestion</u>.



RNG Coalition | 1017 L Street, #513, Sacramento, CA 95814



¹² CEC. (2020, April). <u>The Challenge of Retail Gas in California's Low Carbon Future.</u>

¹³ Bataille et al. (2018, June 20). A Review of Technology and Policy Deep Decarbonization Pathway Options for Making Energy-Intensive Industry Production Consistent with the Paris Agreement.

¹⁴ Ibid.

¹¹ American Gas Foundation. (2019, December). <u>Renewable Sources of Natural Gas: Supply and Emissions Reduction Assessment</u>, pg. 14.

¹⁶ RNG Coalition, <u>RNG Production Facilities in North America.</u>

¹⁷ ICF. (2017, May). Economic Impacts of Deploying Low NOx Trucks fueled by Renewable Natural Gas.

¹⁸ Ameresco. (2019, December). <u>Making Your Organization Carbon Neutral with Renewable Natural Gas</u>.

PEOPLES GAS SYSTEM, INC. DOCKET NO. 20230023-GU EXHIBIT NO. LR-1 WITNESS: RUTKIN DOCUMENT NO. 2 PAGE 4 OF 35 FILED: 04/04/2023



- Each new RNG production facility creates 5-7 times more jobs than an equivalently sized petroleum refinery.²⁰
- Every job created by RNG creates two jobs in supporting industries (technology, manufacturing, finance, etc.).²¹
- RNG facilities provide clean energy sector jobs for people with previous experience in the oil, gas, coal, or other engineering or energy-focued industries.

RNG Provides Energy Resilience

RNG and RNG-derived hydrogen serve as reliable, dispatchable sources of sustainable energy through use in baseload generation facilities and/or fuel cells.

- RNG-powered microgrids²² provide economic benefit as a sustainable localized energy source.
 - o This level of reliability holds significant value for food storage, universities, hospitals, and other mission critical facilities where loss of power could have catastrophic impacts

RNG Improves Air Quality

RNG mitigates the nitrogen oxides (NOx) and particulate matter (PM) that cause smog, offering significant air quality improvements compared to fossil fuels.

- Use of RNG in the heavy-duty transportation sector has significant potential to reduce NOx and PM2.5 emissions compared to diesel.²³
- Current commercially available natural gas engine technology is 90% cleaner than the cleanest diesel engine, and 90% cleaner than EPA's current NOx requirement.²⁴

RNG Improves Water Quality

Absent comprehensive management through aggregation and containment processses, many organic waste sources present water quality issues, especially from run-off.

- Anaerobic Digestion is a cost-effective treatment of manure and biosolids used by thousands of facilities across the U.S.²⁵
 - Nitrogen and phosphorus are concentrated and controlled during the anaerobic digestion process, decreasing runoff into ground water and other water resources.²⁶
 - Anaerobic digestion reduces pathogen levels up to 99% compared to undigested manure.27
- Because RNG can be sold into a diversity of energy markets, the addition of RNG upgrading technology to an anaerobic digester helps financially incentivize better waste stream management and the mitigation of air and water quality impacts from waste.





²⁰ RNG creates 8.5 – 11.2 jobs per million diesel gallon equivalent (DGE); the petroleum refinery industry yields 1.6 jobs per million DGE. ICF, Economic Impacts of Deploying Low NOx Trucks Fueled by Renewable Natural Gas, May 2017. ²¹ Ibid.

²² Microgrid Knowledge, op. cit.

²³ M.J. Bradley & Associates. (2020, February). <u>The Role of Renewable Biofuels in a Low Carbon Economy</u>.

²⁴ Ibid.

²⁵ USDA, US EPA, US DOE. (2014, August). Biogas Opportunities Roadmap.

²⁶ Ibid. ²⁷ Ibid.

PEOPLES GAS SYSTEM, INC. DOCKET NO. 20230023-GU EXHIBIT NO. LR-1 WITNESS: RUTKIN DOCUMENT NO. 2 PAGE 5 OF 35 FILED: 04/04/2023



RNG Creates Useful Products from Waste

- RNG production through anaerobic digestion of materials such as food waste, animal manure and wastewater yields valuable by-products.
 - AD converts nutrients contained in organic wastes into a form more accessible by plants than e.g. raw animal manure, allowing for more effective use as fertilizer.²⁸
 - After the elimination of pathogens, digested solids can be recycled for use as animal bedding.²⁹
- Direct use or sale of AD by-product materials can add an important revenue stream (or create savings) to aid farmers and local governments.
- Recycling and using the by-products of waste through the RNG production processes creates a more environmentally responsible and sustainable circular economy.

²⁹ Ibid.





²⁸ U.S. EPA. (2020, August 18). <u>The Benefits of Anaerobic Digestion.</u>

PEOPLES GAS SYSTEM, INC. DOCKET NO. 20230023-GU EXHIBIT NO. LR-1 WITNESS: RUTKIN DOCUMENT NO. 2 PAGE 6 OF 35 FILED: 04/04/2023



PEOPLES GAS SYSTEM, INC. DOCKET NO. 20230023-GU EXHIBIT NO. LR-1 WITNESS: RUTKIN DOCUMENT NO. 2 PAGE 7 OF 35 FILED: 04/04/2023

INTRODUCTION

SEA\LNG and SGMF commissioned this Well-to-Wake (WtW) Greenhouse Gas (GHG) Emissions Lifecycle Research Study on the use of LNG as a marine fuel. Conducted by independent specialist consultants thinkstep, and reviewed by a panel of academic experts, it is the most accurate study of the life cycle GHG emissions and local pollutants from LNG as a marine fuel compared with current and post-2020 conventional marine fuels as it is done on a complete WtW basis.

KEY FINDINGS

LNG IS THE MOST ENVIRONMENTALLY-FRIENDLY, READILY AVAILABLE, FUEL FOR SHIPPING TODAY AND IN THE FORESEEABLE FUTURE

- The use of LNG as marine fuel shows GHG benefits of up to 21% compared with current oil-based marine fuels over the entire life cycle from WtW
 - On an engine technology basis today, the absolute WtW emissions reduction benefits for gas fuelled engines compared with Heavy Fuel Oil (HFO) fuelled ships are between 14% to 21% for 2-stroke slow speed engines, and between 7% to 15% for 4-stroke medium speed engines.
 - These GHG emission reduction benefits for gas fuelled engines do not change significantly when compared with the expected post-2020 compliant oil-based marine fuel options.
- On a **Tank-to-Wake (TtW) basis**, the combustion process for **LNG** as a marine fuel shows **GHG benefits of up to 28%** compared with current oil-based marine fuels.
 - On an engine technology basis, the TtW emissions reduction benefits for gas fuelled engines compared to HFO fuelled ships are between 18% - 28% for 2-stroke slow speed engines and between 12% - 22% for 4-stroke medium speed engines.
- LNG provides a significant advantage in terms of improving air quality when compared to other conventional fuels which is particularly important in ports and coastal areas
 - Due to the negligible amount of sulphur in the LNG fuel, sulphur oxides (SOx) emissions are reduced close to zero
 - Other local pollutants, such as nitrogen oxides (NOx) and particulate matter (PM), are reduced significantly when using LNG compared with current conventional marine fuels.
 - NOx emissions can be reduced by up to 95 % to meet the International Maritime Organization (IMO) Tier III limits without NOx reduction technologies when using Otto-cycle engines.
 - PM emissions of up to 99 % are possible compared with HFO

s&mf



PEOPLES GAS SYSTEM, INC. DOCKET NO. 20230023-GU EXHIBIT NO. LR-1 WITNESS: RUTKIN DOCUMENT NO. 2 PAGE 8 OF 35 FILED: 04/04/2023



LNG IS THE MOST ENVIRONMENTALLY-FRIENDLY, READILY AVAILABLE, FUEL FOR SHIPPING TODAY AND IN THE FORESEEABLE FUTURE

PEOPLES GAS SYSTEM, INC. DOCKET NO. 20230023-GU EXHIBIT NO. LR-1 WITNESS: RUTKIN DOCUMENT NO. 2 PAGE 9 OF 35 FILED: 04/04/2023

THIS STUDY REVIEWED THE CURRENT STATE-OF-THE-ART TECHNOLOGY AND CONSIDERED THE FUTURE AND THE POTENTIAL FOR FURTHER IMPROVEMENTS

- LNG is a fully compliant **viable solution** now and significantly **reduces GHG emissions** from international shipping, thereby **contributing to the IMO GHG reduction targets**
- Ongoing optimisation in supply chain and engine technology developments will further enhance the benefits of LNG as a marine fuel
 - We can expect to see continual improvements in engine design and the introduction of solutions such as methane oxidation catalysts that will reduce methane slip
 - Ongoing improvements in energy efficiency, combined with other measures such as enhanced operational methods and speed optimisation, will make further major contributions to emissions reductions
- BioLNG and Synthetic LNG also offer the potential for significant GHG emissions reductions
 - Analysis showed that bioLNG and synthetic LNG provide a significant additional benefit in terms of WtW GHG intensity. Bio and synthetic LNG are fully interchangeable with LNG derived from fossil feedstock. For example, a blend of 20% bioLNG as a drop-in fuel can reduce GHG emissions by a further 13% compared with 100% fossil fuel LNG.

THIS REPORT IS THE DEFINITIVE STUDY INTO GHG EMISSIONS FROM CURRENT MARINE ENGINES

- It is **COMPREHENSIVE** using the latest primary data to assess all major types of marine engines and global sources of supply
 - 2-stroke slow speed (most common and largest deep-sea sector these ships account for 72% of the global marine fuel market)
 - 4-stroke medium speed (28% of fuel usage mainly for short sea shipping and cruise)
 - 4-stroke high speed (5% of fuel usage)
 - Others (5% of fuel usage)

s&mf

- It is **QUALITY ASSURED** assesses the supply and use of LNG as a marine fuel according to ISO standards
- It is **OBJECTIVE** peer-reviewed by leading academics from key institutions in France, Germany, Japan and the USA



PEOPLES GAS SYSTEM, INC. DOCKET NO. 20230023-GU EXHIBIT NO. LR-1 WITNESS: RUTKIN DOCUMENT NO. 2 PAGE 10 OF 35 FILED: 04/04/2023



PEOPLES GAS SYSTEM, INC. DOCKET NO. 20230023-GU EXHIBIT NO. LR-1 WITNESS: RUTKIN DOCUMENT NO. 2 PAGE 11 OF 35 FILED: 04/04/2023

BACKGROUND

The combined SEA\LNG-SGMF project oversight team was led by SEA\LNG and SGMF, and was fully supported by senior technical personnel from SEA\LNG and SGMF member companies. The following Original Equipment Manufacturers provided data for the study to thinkstep: including Caterpillar MaK, Caterpillar Solar Turbines, GE, MAN Energy Solutions, Rolls Royce (MTU), Wärtsilä, and Winterthur Gas & Diesel, as well as from ExxonMobil, Shell, and Total from the supply side. The extensive industry experience and practical knowledge over the project oversight team ensured all the data used was the latest and best available.

thinkstep is a leading global consulting and software company in the field of sustainability, especially life cycle thinking. thinkstep has grown considerably over the last 25 years. It has used the knowledge gained and the work performed for 2,500 clients worldwide, including some of the world's most respected brands, to continuously improve its skills and abilities. This has led to new strategies, management systems, tools and processes needed to achieve leadership in sustainability.

The study has been reviewed by a panel of academic experts according to ISO 14044, section 6. The members of the critical review panel were:

- **Philippe Osset**, Solinnen, Paris (France) CEO, member of the ISO 14040/14044 working group chair of the review panel
- **Prof Dr Atsushi Inaba**, Kogakuin University (Japan) Department of Environmental and Energy Chemistry reviewer
- **Prof Dr Friedrich Wirz**, Technical University of Hamburg (Germany) Head of Working Group Marine Engineering reviewer
- Dr Michael Wang, Argonne National Laboratory (USA) Group Manager Systems' Assessment Group, Energy System Division - reviewer

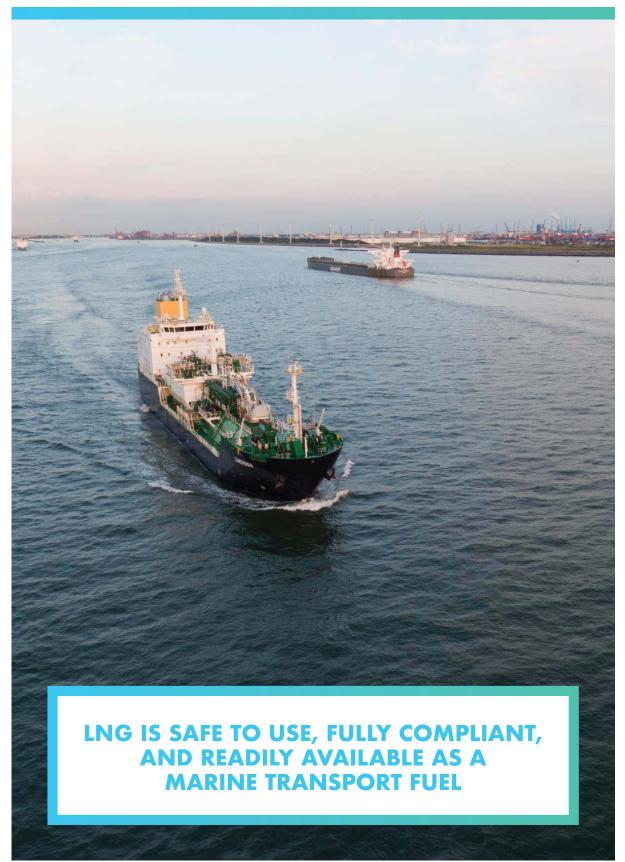
PEER REVIEWED BY LEADING ACADEMICS

s&mf

BACKGROUND

READ THE STUDY

PEOPLES GAS SYSTEM, INC. DOCKET NO. 20230023-GU EXHIBIT NO. LR-1 WITNESS: RUTKIN DOCUMENT NO. 2 PAGE 12 OF 35 FILED: 04/04/2023



PEOPLES GAS SYSTEM, INC. DOCKET NO. 20230023-GU EXHIBIT NO. LR-1 WITNESS: RUTKIN DOCUMENT NO. 2 PAGE 13 OF 35 FILED: 04/04/2023

LNG FUNDAMENTALS

LNG OFFERS A SAFE, MATURE, COMMERCIALLY VIABLE, LONG-TERM PATHWAY TOWARDS A ZERO-EMISSIONS SHIPPING INDUSTRY

- LNG provides a **major advantage** in terms of improving **air quality** <u>and</u> **human health**, which is **particularly important in ports and coastal areas**
- LNG is **SAFE** to use, fully compliant, and readily available as a marine transport fuel
- LNG is clean and poses no pollution risk to ocean environments and has no waste disposal or discharge issues
 - As methane, the main constituent of natural gas, is lighter than air and boils at minus 161.5 degree centigrade, any leakage of liquified natural gas into an ocean environment will quickly evaporate making LNG a risk-free fuel for pristine and sensitive marine environments.
- LNG as a marine fuel in combination with efficiency measures being developed for new ships in response to the IMO's Energy Efficiency Design Index (EEDI), will provide a way of meeting the IMO's decarbonisation target of a 40% decrease by 2030 for international shipping
- **Longer term further GHG gas reductions** could be **realised through** the use of **bioLNG** (from biogas) as a 'drop-in' fuel, significantly reducing GHG emissions.
- **'Power-to-gas'** is a **key technology** with the potential to **produce** large volumes of **renewable LNG**
- Standards, Guidelines and Operational Protocols are all in place to ensure that the SAFE WAY is the ONLY WAY when using gas as ship fuel
- LNG meets and exceeds all current and 2020 marine fuel compliance requirements for content and emissions, local and GHG
- With the world LNG Bunker Vessel fleet doubling in the next 18 months and those vessels being deployed at major bunkering hubs, LNG availability as a ship fuel is increasing rapidly



PEOPLES GAS SYSTEM, INC. DOCKET NO. 20230023-GU EXHIBIT NO. LR-1 WITNESS: RUTKIN DOCUMENT NO. 2 PAGE 14 OF 35 FILED: 04/04/2023



Offsets and RECs: What's the Difference?

Introduction

In encouraging organizations to choose green power for their electricity, the Green Power Partnership frequently explains renewable energy certificates (RECs)—what they are, why they are needed for green power, and how they are used. Many Green Power Partners and Partnership stakeholders were familiar, at least conceptually, with offsets before learning about green power and RECs. It is common for RECs to be compared with offsets, thought of as a type of offset, or described as "offsetting" emissions. Offsets and RECs, however, are fundamentally different instruments.

Organizations working to lower their emissions footprint have a variety of mitigation options at their disposal, including activities to reduce their direct emissions, activities to reduce indirect emissions like energy efficiency measures and switching to green power, and paying for external reductions. Knowing the differences between instruments like RECs and offsets is critical to deciding how both may be useful to your organization.

What is a REC?

A renewable energy certificate – REC (pronounced: rěk) is a tradeable, market-based instrument that represents the legal property rights to the "renewable-ness"—or non-power (i.e., environmental) attributes—of renewable electricity generation.

A REC is created for every megawatthour (MWh) of electricity generated and delivered to the grid from a renewable energy resource.

Electricity cannot be considered renewable without a REC to substantiate its renewable-ness.

This document explains what these two widely used instruments are, the differences between them, why and how an organization might use one or both, and common misconceptions.

To begin, this tables summarizes some of the basic differences between offsets and RECs.

Basic Differences	Offsets	RECs	
Unit of Measure	Metric tons of CO ₂ or CO ₂ Equivalent	Megawatt hours (MWh)	
Source	Projects that avoid or reduce greenhouse gas (GHG emissions to the atmosphere	Renewable electricity generators	
Purpose	Represent GHG emissions reductions; provide support for emissions reduction activities; and lower costs of GHG emissions mitigation	Convey use of renewable electricity generation; underlie renewable electricity use claims; expand consumers' electricity service choices; and support renewable electricity development	
Corporate GHG Inventories and Reporting	Reduce or "offset" an organization's scope 1, 2 or 3 emissions, as a net adjustment	Can lower an organization's gross market- based scope 2 emissions from purchased electricity	
Consumer Environmental Claims	Can claim to have reduced or avoided GHG emissions outside their organization's operations	Can claim to use renewable electricity from a low or zero emissions source	

Offsets and RECs: What's the Difference?

1

PEOPLES GAS SYSTEM, INC. DOCKET NO. 20230023-GU EXHIBIT NO. LR-1 WITNESS: RUTKIN DOCUMENT NO. 2 PAGE 15 OF 35 FILED: 04/04/2023

CODE

Basic Differences	Offsets	RECs	
Additionality Test Requirements	Required. Each project is tested for additionality to ensure that it is beyond business as usual. Tests include legal/regulatory, financial, barriers, common practice and performance tests. The combination of tests that is best suited to demonstrate additionality depends on the type of project.	Not required. Project additionality is not required for a renewable energy usage claim or to report use of zero-emissions power.	

Many organizations start managing their footprint by developing a GHG emissions inventory. Under the WRI/WBCSD GHG Protocol¹, an organization follows a standard set of accounting guidelines to measure emissions and develop an emissions inventory that separately accounts for the emissions they are responsible for from their operations, energy purchases and supply chain in three different ledgers, known as scopes 1, 2, and 3.

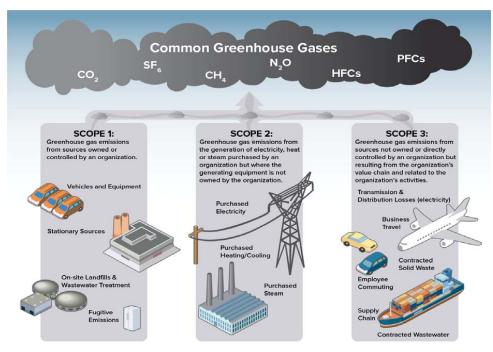


Figure 1. Common Sources of Emissions by Scope

The scopes help distinguish emissions from sources that the organization directly owns or controls (direct emissions) from emissions that are a consequence of the activities of the organization but occur at sources owned or controlled by another organization (indirect emissions). This separate accounting is to ensure that two or more organizations will not account for emissions in the same scope.² Through this framework, organizations can assess their performance and determine what mitigation options to pursue.

Offsets and RECs: What's the Difference?

2

¹ <u>http://www.ghgprotocol.org/</u>

² <u>http://www.ghgprotocol.org/corporate-standard</u>, page 25

PEOPLES GAS SYSTEM, INC. DOCKET NO. 20230023-GU EXHIBIT NO. LR-1 WITNESS: RUTKIN DOCUMENT NO. 2 PAGE 16 OF 35 FILED: 04/04/2023

GREEN

As mentioned above, those mitigation options can include the procurement of instruments, and the common instruments in the U.S. are:

- Offsets used to address direct and indirect GHG emissions by verifying global emissions reductions at additional, external projects. Offsets (verified emissions reductions) are subtracted from organizational emissions to determine net organizational emissions.
- RECs used to address indirect GHG emissions associated with purchased electricity (scope 2 emissions) by verifying use of zero- or low-emissions renewable source of electricity. RECs (MWh of renewable energy) are used in the calculations of gross, market-based scope 2 emissions based on the emissions factor of the renewable generation conveyed with the REC.

What is an Offset?

An offset project is "a specific activity or set of activities intended to reduce GHG emissions, increase the storage of carbon, or enhance GHG removals from the atmosphere."³ The project must be deemed additional⁴; the resulting emissions reductions must be real, permanent, and verified; and credits (i.e., offsets) issued for verified emissions reductions must be enforceable. The offset may be used to address direct and indirect emissions associated with an organization's operations (e.g., emissions from a boiler used to heat your organization's office building). The reduction in GHG emissions from one place can be used to "offset" the emissions taking place somewhere else. Offsets can be purchased by an organization to address its scope 1, 2, and 3 emissions. Offsets can be used in addition to an organization taking actions within its own operational boundary to lower emissions. Offsets are often used for meeting voluntary commitments to lower GHG emissions where it is not feasible to lower an organization's direct or indirect emissions.⁵

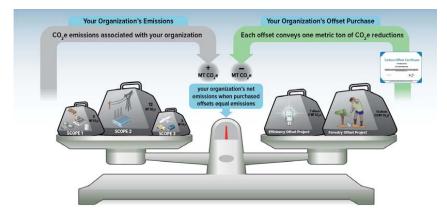


Figure 2. Offsets

An organization's emissions from scopes 1, 2, and 3 are balanced by purchasing offsets equal to the sum of the organization's emissions.

Offsets and RECs: What's the Difference?





³ <u>http://www.ghgprotocol.org/standards/project-protocol,</u> page 11, see "GHG Project"

⁴ <u>http://www.ghgprotocol.org/standards/project-protocol.</u> page 15, see "2.14 Additionality"

⁵ http://www.wri.org/publication/bottom-line-offsets

PEOPLES GAS SYSTEM, INC. DOCKET NO. 20230023-GU EXHIBIT NO. LR-1 WITNESS: RUTKIN DOCUMENT NO. 2 PAGE 17 OF 35 FILED: 04/04/2023



Why do Organizations Purchase Offsets?

For an organization with a voluntary commitment to reducing its emissions footprint, purchasing and retiring (that is, not re-selling) offsets can be a useful component of an overall voluntary emissions reduction strategy, alongside activities to lower the organization's direct and indirect emissions have been realized.⁶

What is a REC?

Renewable Energy Certificates (RECs) are the legal instruments used in renewable electricity markets to account for renewable electricity and its attributes whether that renewable electricity is installed on the organization's facility or purchased from elsewhere. The owner of a REC has exclusive rights to the attributes of one megawatt-hour (MWh) of renewable electricity and may make unique claims associated with renewable electricity that generated the REC (e.g., using or being supplied with a MWh of renewable electricity, reducing the emissions footprint associated with electricity use). Claims to the attributes of the electricity from a REC can only be made by one party. The purchase or use of renewable energy, verified with RECs, is a decision an organization makes to ensure its electricity is provided from renewable sources that produce low- or zero-emissions, thereby reducing the organization's market-based scope 2 emissions.⁷ As the physical electricity we receive through the utility grid says nothing of its origin or how it was generated, RECs play an essential role in accounting and assigning ownership to the attributes of renewable electricity generation, including the emissions profile of that generation, to their owner and serve as the basis for a renewable electricity consumption claim. As such, the REC owner has exclusive rights to characterize the quantity of their purchased electricity.

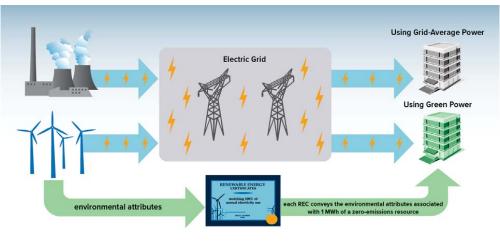


Figure 3. RECs

By purchasing RECs, an organization receives the rights to the environmental attributes of the renewable electricity and may make unique claims (e.g., using X MWh of green power) associated with the renewable electricity that generated the purchased RECs.

Offsets and RECs: What's the Difference?



⁶ http://www.wri.org/sites/default/files/pdf/bottom_line_offsets.pdf

⁷ The *GHG Protocol Scope 2 Guidance* defines two methods for scope 2 accounting, the location-based method and the market-based method. The market-based method considers contractual arrangements under which the organization procures power from specific sources, such as renewable electricity.

PEOPLES GAS SYSTEM, INC. DOCKET NO. 20230023-GU EXHIBIT NO. LR-1 WITNESS: RUTKIN DOCUMENT NO. 2 PAGE 18 OF 35 FILED: 04/04/2023

GREEN

Why do Organizations Purchase RECs?

RECs can be a flexible tool to help achieve clean energy goals, lower scope 2 emissions associated with purchased electricity, and support the renewable energy market. Though RECs are the essential accounting instrument required for all renewable energy usage claims, regardless of how renewable energy is purchased or consumed, RECs can also be purchased separately from electricity and independently matched with electricity consumption. This can be an attractive option for organizations in regions where renewable energy options, such as utility green pricing /marketing programs are not offered by local suppliers, where policy support for direct engagement in renewable energy projects is lacking, or where these other options are too expensive or not suited to the organizations size or needs. By purchasing RECs and electricity separately, organizations do not need to alter existing power contracts to obtain green power. Additionally, RECs are not limited by geographic boundaries or transmission constraints. For organizations with facilities in multiple states or energy grids, a single, consolidated REC procurement can be part of an organization's strategy to efficiently meet overall clean energy goals.⁸

RECs can be purchased from marketers or sometimes directly from renewable energy generators. Several REC marketers/environmental attribute brokers are active in REC markets, offering another approach to procurement that is increasingly being used by large purchasers. Brokers do not own the certificates but rely on their knowledge of the market to connect buyers and sellers for a fee. Brokers also aggregate and disaggregate supply into customized offerings that meet specific consumer needs. This includes breaking up output from very large projects into smaller bundles as well as aggregating smaller projects offtakes into larger consolidated bundles. They can help negotiate deals that take into account an organization's unique interests. For more information on purchasing RECs, see the Guide to Purchasing Green Power. ⁹

Are Offsets and RECs the Same?

No. While both offsets and RECs can help an organization lower its emissions footprint, they are different instruments used for different purposes. Think of offsets and RECs as two tools in your sustainability tool box – like a hammer and a saw. They are not interchangeable. Each tool is used in building a house, but each is used to accomplish specific tasks. One is not more important or better than the other.

Using the term "offset" (even as a verb) when discussing your REC purchases can be confusing in the mind of many listeners – confusing the action of contractually fuel-switching to low- or zero-emissions electricity with having paid for a global emissions reduction. Rather than saying your purchase of RECs is offsetting your emissions, it would be better to claim that your purchase of RECs is renewable electricity from a low- or zero-emissions resource which reduces the emissions associated with your electricity use.

The major differences between these two instruments are:

- **Unit of Measure**: The unit of measure for an offset is typically one metric ton of CO2-equivalent emissions. A REC is based on 1 MWh of renewable electricity.
- Purpose: Offsets represent emissions reductions, provide support for emissions reduction activities, and may lower costs of GHG emission mitigation. RECs expand consumers' electricity service choices, convey environmental attributes and renewable electricity use claims, and support renewable electricity development.

Offsets and RECs: What's the Difference?





⁸ <u>http://www.wri.org/sites/default/files/pdf/bottom_line_renewable_energy_certs.pdf</u>

⁹ <u>https://www.epa.gov/greenpower/guide-purchasing-green-power</u>

PEOPLES GAS SYSTEM, INC. DOCKET NO. 20230023-GU EXHIBIT NO. LR-1 WITNESS: RUTKIN DOCUMENT NO. 2 PAGE 19 OF 35 FILED: 04/04/2023

GREEN

- **Source**: Offsets can come from all different kinds of projects that lower, remove or avoid emissions while RECs are only generated from renewable electricity sources (i.e., solar, wind geothermal, biomass, hydropower).
- Claims: A buyer of an offset can claim to have reduced or avoided direct GHG emissions outside their organization's operations. A buyer of a REC can claim to use 1 MWh of renewable electricity from a low- or zero-emissions resource. Purchasers of RECs should avoid confusing statements such as my purchase "offsets" emissions.
- Accounting Guidance: Offsets can be used to negate or "offset" an organization's scope 1, 2 or 3
 emissions. Offsets are a separate line item intended to define a "net" emissions figure when
 documenting achievement of a target. RECs allow an organization to lower their market-based
 scope 2 emissions from purchased electricity.
- Additionality: Offsets must represent real, permanent, verified, and enforceable reductions. And
 most importantly, they must come from activities or project that are additional to what would occur
 under a business-as-usual scenario. This "additionality" requirement for offset projects is central to
 ensuring that the ton of emissions reductions you use as an offset is fully equivalent to a ton of
 emissions reductions from your operations. There is no requirement to demonstrate additionality
 when applying RECs to an organization's market-based scope 2 emissions.¹⁰

Summary

Both offsets and RECs represent the environmental benefits of certain actions that can help mitigate GHG emissions. Offsets represent a metric ton of emissions avoided or reduced; RECs represent attributes of 1 MWh renewable electricity generation. Offsets and RECs, however, are fundamentally different instruments with different impacts, representing different criteria for qualification and crediting in the context of inventory or emissions footprint.

65

Green Power Partnership U.S. Environmental Protection Agency 1200 Pennsylvania Ave., NW Mail Code 6202A Washington, DC 20460 www.epa.gov/greenpower



¹⁰ <u>http://ghgprotocol.org/scope_2_guidance</u>, page 90. The Project Protocol treatment for additionality does not require a demonstration of additionality for RECs. For more on regulatory additionality/surplus, page 2: <u>https://resource-solutions.org/wp-content/uploads/2016/03/RECs-and-Additionality.pdf</u>.

PEOPLES GAS SYSTEM, INC. DOCKET NO. 20230023-GU EXHIBIT NO. LR-1 WITNESS: RUTKIN DOCUMENT NO. 2 PAGE 20 OF 35 FILED: 04/04/2023

Case Study: HART Drives Emissions Down While Saving on Annual Fuel Costs





Compressed Natural Gas fueling for the transit buses helped.



OVERVIEW:

Hillsborough Area Regional Transit (HART) serves Florida's Hillsborough County with public transportation services. Covering more than 1,000 square miles, HART's fleet includes 200 transit buses. As part of its alternative fuels strategy, the agency is transitioning its buses from diesel to compressed natural gas (CNG).

ENVIRONMENTAL IMPACT

Since 2015, HART's use of CNG has helped improve the region's air quality. Compared to diesel, CNG emits virtually no particulate matter or soot, and less greenhouse gases. Smog forming NOx emissions are now reduced by more than 90%. In addition to the improved air quality, CNG buses are quieter and have helped HART reduce noise pollution throughout the community.

"During Hurricane Irma, we were tasked with evacuating Hillsborough County. With the reliable natural gas pipeline, we never missed a beat."

> Dale Smith HART Manager of Facilities Maintenance

> > 66

"The low cost, better environmental benefits, and utmost reliability make CNG a no brainer."

Timothy O'Conner
 Peoples Gas Vice President
 of Sustainability

ECONOMIC BENEFIT

Natural gas costs less than diesel. Even with the upfront investment needed to purchase new buses and fueling equipment, HART earned a payback on its first buses by the second year. Add to that the annual IRS tax credit for alternative fuel, and the economic benefits are significant.

RELIABILITY AND RESILIENCY

Domestically produced and delivered by underground pipeline, the reliability of natural gas has helped HART reduce unplanned maintenance allowing for more on time routes and predictable operations. And, as a critical transportation provider during emergencies like storm evacuations, CNG supports HART's resiliency plans.

PEOPLES GAS SYSTEM, INC. DOCKET NO. 20230023-GU EXHIBIT NO. LR-1 WITNESS: RUTKIN DOCUMENT NO. 2 PAGE 21 OF 35 FILED: 04/04/2023

APPROACH

HART began working with Peoples Gas in 2015 to evaluate fuel requirements for its bus fleet. Considering its options, HART developed a business plan for a phased transition of its transit buses to CNG with the conversion of 22 buses in the first phase. By the end of 2020, HART's fleet included 69 buses running on CNG.

Fueling Operations Review


HART needed fast-fueling to keep buses fueled and ready for route schedules.

- Fueling Station Design Considerations HART planned to operate and maintain a private fueling station on property that would be dedicated to its fleet.
- Capital Investment Structure Without significant capital constraints, HART could own a dedicated station.
- Natural Gas Infrastructure Upgrades With considerable natural gas needed to serve the station and number of buses, Peoples Gas upgraded the pipeline for increased capacity.



"When I drive around and see a CNG vehicle ... I feel very grateful that I've been part of the team that's brought the technology to Hillsborough County."

Lynda Crescentini
 HART Director of Enterprise
 Project Development



EMISSIONS REDUCTIONS

Nitrogen Oxide	+	93 %
Sulfur Oxide	÷	74 %
Greenhouse Gases	+	25 %

CONCLUSION

Since the transition to CNG, HART has reduced fleet emissions significantly. The reductions in 2019 alone were equivalent to removing more than 2,500 passenger vehicles from roads for a year.

While reducing emissions, HART has also been a steward of its community-funded budget by reducing its fuel costs by \$1.8 million in 2020 alone.

To learn more, visit PeoplesGas.com/altfuel



PEOPLES GAS SYSTEM, INC. DOCKET NO. 20230023-GU EXHIBIT NO. LR-1 WITNESS: RUTKIN DOCUMENT NO. 2 PAGE 22 OF 35 FILED: 04/04/2023

INFORMED DECISIONSTM

Thomas Holst Senior Energy Analyst

Renewable Natural Gas: A Sustainable Approach to the Energy Transition

Renewable natural gas offers a new and promising energy source that will help decarbonize a portion of Utah's energy mix.

January 2022



68

411 East South Temple Street Salt Lake City, Utah 84111 801-585-5618 | gardner.utah.edu

PEOPLES GAS SYSTEM, INC. DOCKET NO. 20230023-GU EXHIBIT NO. LR-1 WITNESS: RUTKIN DOCUMENT NO. 2 PAGE 23 OF 35 FILED: 04/04/2023

> Kem C. Gardner **POLICY INSTITUTE** THE UNIVERSITY OF UTAH DAVID ECCLES SCHOOL OF BUSINESS

Renewable Natural Gas: A Sustainable Approach to the Energy Transition

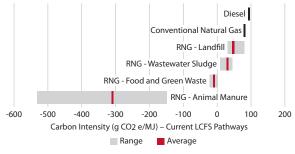
Analysis in Brief

Renewable natural gas (RNG) offers a new and promising energy source that will help decarbonize a portion of Utah's energy mix. RNG feedstocks include waste streams from livestock, landfills, and food. By recycling these waste streams Utah will avoid the release of methane, which has a climate warming potential 25-34 times greater than carbon dioxide. Analysts estimate that Utah RNG volumes could supply 4% of Utah's fossil natural gas demand. In addition, fuel switching in 2025 at the Intermountain Power Plant will increase green hydrogen availability.

Key Findings

- RNG is a low-carbon energy source—Generation of RNG avoids emissions of methane, a greenhouse gas with warming potential 25-34 times greater than carbon dioxide. Avoidance of methane emissions gives RNG a negative carbon intensity metric (grams CO₂ equivalent per megajoule of energy). RNG pathways involving livestock waste, food waste, wastewater sludge, and landfill all have carbon intensities lower than fossil fuels.
- Utah has RNG resources—Utah's current RNG sources are food waste, landfill gas, wastewater treatment plants, and livestock farms. Potential RNG production from these sources would supply about 4% of Utah's natural gas demand.
- There are multiple pathways to RNG—RNG feedstock sources are limited by organic waste streams generated by

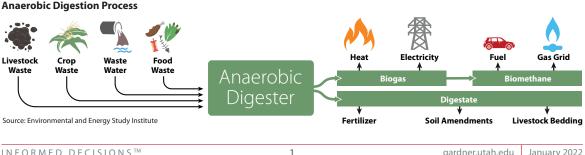
Renewable Natural Gas's Carbon Intensity Is Five Times Lower Than Conventional Natural Gas



Source: World Resources Institute, Renewable Natural Gas as a Climate Strategy; Guidance for State Policymakers

the Utah population. However, another RNG pathway occurs when carbon dioxide reacts with green hydrogen created by renewable energy. Increased Utah production of green hydrogen for the Intermountain Power Plant in 2025 and 2045 will likely boost RNG supplies above current levels.

There are several local RNG producers—Owners of five anaerobic digesters processing livestock waste and one anaerobic digester processing food waste fulfill a vital role in the RNG production chain. In addition, Utah has 54 landfills and 20 wastewater facilities, only some of which are capturing biogas.



INFORMED DECISIONS™

gardner.utah.edu January 2022

PEOPLES GAS SYSTEM, INC. DOCKET NO. 20230023-GU EXHIBIT NO. LR-1 WITNESS: RUTKIN DOCUMENT NO. 2 PAGE 24 OF 35 FILED: 04/04/2023

Table of Contents

Introduction3
Terms Used in This Report 4
Renewable Natural Gas Production Cycle
RNG's Role in Reducing Greenhouse Gas Emissions8
Community Benefits of Renewable Natural Gas9
State Policies Supporting Renewable Natural Gas 10
Conclusion

Figures

Figure 1: Anaerobic Digestion Process 5
Figure 2: Carbon Intensity of RNG Feedstocks
Figure 3: Utah Natural Gas Consumption, 2017–2020 6
Figure 4: Power-to-Gas Creation of RNG7
Figure 5: Colors of Hydrogen Generation7
Figure 6: Biomass and Municipal Solid Waste Gasification . 7
Figure 7: Commercial and Residential CO ₂
Emissions in Utah, 2018 8
Figure 8: Renewable Natural Gas as a Transportation
Fuel, 2014–2020 9
Figure 9: Recovery of Food Waste

Tables



PEOPLES GAS SYSTEM, INC. DOCKET NO. 20230023-GU EXHIBIT NO. LR-1 WITNESS: RUTKIN DOCUMENT NO. 2 PAGE 25 OF 35 FILED: 04/04/2023

Climate change presents a global challenge posing risks to the environment and the economy. Companies are transitioning to low-carbon sources of energy, including renewable energies such as wind, solar, and geothermal. Nuclear technologies, now de-risked for safety concerns, will enter into Utah's energy mix in this decade.

Natural gas serves as a transition fuel to lower-carbon energy supplies due to its smaller carbon footprint than either crude oil or coal.

Introduction

RNG is a waste-derived fuel used to power homes, businesses and vehicles. RNG and the natural gas supplied to heat homes are both methane (CH_a), but their production pathways differ. RNG pathways comprise municipal solid waste landfills and anaerobic digesters, both fed by waste products. Recycling carbon already on the earth's surface avoids extraction of fossil fuels buried deep underground.

Waste products are the starting point for the RNG pathway.



Food Waste Approximately 40% of U.S. food supply is thrown away.¹ More food reaches landfills and incinerators that any other single material in our everyday trash.² Food waste

constitutes 20% of landfills, where it decomposes in the presence of bacteria to methane and carbon dioxide. A more efficient food waste destination is an anaerobic digester that processes organic matter into sustainable resources such as RNG and fertilizer. Wasatch Resource Recovery's (WRR) anaerobic digester, located in North Salt Lake, processes deliveries of food waste into enough RNG to heat Bountiful and produce bio-based fertilizer³.



Livestock Waste Hogs produce between 3 to 13 pounds per day of manure capable of generating up to 5 cubic feet per day of biogas, a feedstock for RNG. Smithfield Farms in Beaver

County comprises 26 family farms equipped to generate RNG. Swine manure pumped from animal barns fills high-density polyethylene basins that retain and convert manure emissions into RNG capable of heating 3,000 homes.



Wastewater Treatment Wastewater treatment plants separate sewage sludge from liquids during the treatment process. Biogas from sewage sludge could potentially meet 12% of

national electricity demand.⁴ However, many wastewater treatment plants lack facilities to convert biogas into electricity, so they flare biogas instead.5

Interest in renewable natural gas (RNG) has mounted in the United States and Canada. In California, SoCalGas committed 5% of its distribution to be RNG by 2022 and 20% by 2030. In Canada, the British Columbia government will increase the percentage of its RNG distribution from the current 5% to 15% by 2030.

This report considers impacts of adding RNG into Utah's energy mix.



Crop Residues Quantities of corn stover, wheat straw, and forest product residues may codigest with the wet wastes listed above. However, conversion of large amounts of woody biomass as a stand-alone feedstock requires thermal

gasification technologies not yet fully mature.



Landfill Gas The Resource Conservation and Recovery Act of 1976 sets criteria under which landfills can accept municipal solid waste and nonhazardous industrial solid waste. Landfill

gas captured from the anaerobic digestion of biogenic waste is methane and trace amounts of nitrogen and oxygen.

Decomposing waste products emit methane and carbon dioxide. RNG projects capture these gases from existing food and livestock waste, crop residues, and wastewater sludge, repurposing them as a green energy source. Recycling carbon already on the earth's surface avoids extraction of fossil fuels buried for millions of years. RNG is chemically identical to natural gas, but its production method differs from fossil fuel natural gas:

- Fossil natural gas forms within the earth's organic-rich rock formations under high-temperature and high-pressure conditions. Natural gas comes to the earth's surface from depths of 8 to 12,000 feet through a well bore drilled by energy exploration and production companies.
- RNG forms when waste products on the earth's surface decompose via bacteria to form methane and carbon dioxide and small amounts of hydrogen sulfide.

RNG is carbon neutral (i.e., no net release of carbon into the atmosphere) because it recycles carbon already in circulation on the earth's surface. The waste products creating RNG would have emitted methane into the earth's atmosphere by natural decay processes. Recycling carbon already on the earth's surface reduces the need to extract and combust fossilized carbon sources. Estimated RNG feedstock sources in Utah are in Table 2.

PEOPLES GAS SYSTEM, INC. DOCKET NO. 20230023-GU EXHIBIT NO. LR-1 WITNESS: RUTKIN DOCUMENT NO. 2 PAGE 26 OF 35 FILED: 04/04/2023

Terms Used in this Report

- Anaerobic Digestion An anaerobic digester facilitates biological processes in which bacteria break down organic matter (e.g., animal manure, wastewater bio solids, and food waste) in the absence of oxygen. Combining multiple organic materials in one digester is a practice called co-digestion. Anaerobic digester outputs are biogas and digestate. Digestate finds application as either fertilizer or animal bedding.
- **Biogas Upgrading** Biogas created by anaerobic digesters is a combination of methane (50%–60%), carbon dioxide (40%–50%), and trace amounts of other gases. Upgrading biogas separates methane from the carbon dioxide and hydrogen sulfide. The renewable natural gas could either be injected into a gas distribution network or used as a vehicle fuel.
- **Carbon Intensity** The weight of carbon dioxide equivalent emitted per unit of energy released. Typical units for this measurement are grams of carbon dioxide equivalent per megajoule of energy produced.
- **Carbon Neutral** A state of net-zero carbon dioxide emissions. RNG pathways for livestock, food and green waste *avoid* release of methane into the atmosphere, creating carbon offsets.
- **Dekatherm** A unit of energy equal to 1 million British Thermal Units (BTUs) that measures the heating value of a specific volume of natural gas. A typical Utah residential customer consumes 80 dekatherms per year.
- **Electrolysis** The electrolysis pathway for producing RNG involves electricity from renewable energies and carbon dioxide (CO₂). The first step is producing green hydrogen by using electricity generated from renewable energy sources such as wind or solar to split water into hydrogen and oxygen. The second step is methanation of hydrogen to produce renewable natural gas (CH₄) in the sequential reactions listed below.

Green hydrogen production:

$$2 H_2 O + electric current \rightarrow 2 H_2 + O_2$$

Renewable natural gas production:

 $4 H_2 + CO_2 \rightarrow CH_4 + 2 H_2O$

Livestock, food and organic waste streams currently used to produce RNG are limited. However, electrolysis may create unbounded RNG production.

Table 1: Hydrogen Feedstocks

Feedstock	Process	End Product
Water	Electrolysis	Green hydrogen
Natural gas	Steam Reforming with carbon sequestration	Blue hydrogen
Natural gas	Steam Reforming with no carbon sequestration	Gray hydrogen
Coal	Gasification	Brown hydrogen

- **Hydrogen** A fuel having no carbon footprint, it is a transportation fuel for heavy-duty vehicles. Electricity generation plants now utilize hydrogen as a replacement fuel for coal and natural gas. Feedstocks in Table 1 produce hydrogen by chemical processes.
- Life Cycle Accounting (LCA) LCA evaluates net impacts of emissions throughout a renewable natural gas pathway, including avoided methane emissions at the feedstock source, emissions from energy consumption for biogas upgrading, methane leakage, and end-use emissions. Emission impacts are compared to a reference case in which renewable natural gas is not produced and the feedstocks are managed according to existing practices.
- **Natural Gas** Two sources for natural gas exist. First, fossil natural gas is methane (CH₄) produced by drilling operations providing a conduit from the deep geologic formations to the earth's surface. Second, renewable natural gas (RNG) is a fuel derived from waste streams. As organic waste decomposes, it releases a biogas having 50%–60% methane. This biogas can be refined to remove contaminants and increase heating value. RNG may substitute for fossil natural gas in pipelines, fueling stations, and storage tanks, or as a drop-in fuel requiring no engine modification in natural gas vehicles.
- Organic Waste Ban A policy restricting food waste sent to landfills to avoid methane gas leaks to the atmosphere. Waste bans require restaurants or grocery stores to either donate food waste or recycle it via composting or anaerobic digestion.
- **Voluntary Green Pricing** Utility customers voluntarily specify an amount of electricity or natural gas from renewable energy resources they will underwrite by means of surcharges. Only participating customers pay these surcharges.
- Wastewater Treatment Plant A facility that removes contaminants from wastewater and converts it into an effluent suitable for return to the water cycle.

Sources: United States Environmental Protection Agency, How Does Anaerobic Digestion Work, https://www.epa.gov/agstar/how-does-anaerobic-digestion-work; Argonne National Laboratory, Greenhouse Gases, Regulated Emissions, and Energy Use in Technology model, https://greet.es.anl.gov/; World Resources Institute, Renewable Natural Gas as a Climate Strategy: Guidance for State Policymakers, https://www.wri.org/research/renewable-natural-gas-climate-strategy-guidance-state-policymakers; and Kem C. Gardner Policy Institute

PEOPLES GAS SYSTEM, INC. DOCKET NO. 20230023-GU EXHIBIT NO. LR-1 WITNESS: RUTKIN DOCUMENT NO. 2 PAGE 27 OF 35 FILED: 04/04/2023

Table 2: Utah Feedstocks for Renewable Natural Gas

Source		Annual RNG Feedstocks	Potential Renewable Natural Gas (billion cubic feet/yr)	Range of Feedstock Carbon Intensity (g CO ₂ e/MJ)			
A	Swine – 1MM	1.2MM tons manure	27	(525) (150)			
Animal Manure	Cows - 95,000	2.6MM tons manure	3.7	(525)–(150)			
Landfill Gas	8 landfills	2.6 billion ft ³ biogas	1.0	40-80			
Wastewater	2 facilities	92,000 gallons sludge	0.7	10–40			
Food Waste	Wasatch RR	1MM ton food waste	2.7	(25)–0			
Total Utah RNG P	roduction		8.1				
Utah Natural Gas Demand in 2020		211.6					

Source: American Biogas Council, Utah Geological Survey, World Resources Institute, Utah State Agricultural Review

The U.S. government's climate plan targets carbon neutrality by 2050.⁶ Under this plan, renewable natural gas would replace fossil-fuel natural gas as a heating fuel or transportation fuel (i.e., compressed natural gas and liquid natural gas).

Renewable Natural Gas Production Cycle

RNG generates from organic waste streams with varying degrees of process control. At one end of the spectrum, organic waste brought to landfills has little processing other than hooding to capture biogas. At the other end of the spectrum, an anaerobic digester (AD) is a sealed vessel containing microbes that break down organic waste. Process controls include retention time in the AD, optimization of vessel temperatures, and maintenance of an organic waste load rate to support a healthy microbial population. Each process results in renewable natural gas (i.e., methane). Other RNG pathways are gasification and power-to-gas that rely upon chemical reactions. Gasification converts waste streams into synthetic gases leading to methane formation. Power-to-gas electrolyzes water to produce hydrogen for conversion to methane. Each RNG pathway is assessed by a life cycle emission accounting to assess its carbon intensity.

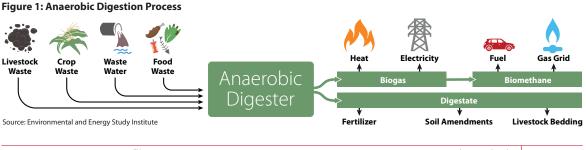
Biogas Production Landfill is the oldest and most common form of waste disposal. Landfill operators confine waste to as small an area as possible and compact the waste to reduce volume. Soil, chipped wood, or other green waste covers the compacted waste daily. Decaying organic waste creates decomposition gases such as carbon dioxide and methane, which can be collected by blanketing the landfill. Eight of 54 Utah landfills currently collect biogas. Of these eight sites, four use biogas to support on-site operations, one creates compressed natural gas for vehicles, and four flare the gases.⁷

Anaerobic digesters capture biogas from food waste, animal manure, crop residues and wastewater sludge. These digesters replicate nature's decomposition process under optimized, controlled conditions when bacteria in an oxygen-free environment break down plant and animal matter (see Figure 1). One product is biogas, composed of 50%–60% methane and 40%–50% carbon dioxide, plus solid digested material used as soil amendment.

- Biogas may produce heat and electricity for use in engines, micro turbines, and fuel cells.
- Upgraded biogas, stripped of its non-methane components, may be injected into natural gas pipelines.

Emission Benefits When RNG replaces fossil fuel natural gas, the emissions reductions improve the environment. A metric characterizing the RNG benefit is "carbon intensity" (CI), based on a life cycle emissions accounting (LCA) approach that estimates greenhouse gas (GHG) emissions associated with producing and consuming RNG. LCA impacts are compared to a reference case in which RNG is not produced and feedstocks are managed according to existing practices. Life cycle accounting steps include:

- 1. Avoided methane emissions at the feedstock source
- Emissions from energy consumption for upgrading biogas to RNG
- 3. Methane leakage in the pipeline transport network
- 4. End-use emissions



PEOPLES GAS SYSTEM, INC. DOCKET NO. 20230023-GU EXHIBIT NO. LR-1 WITNESS: RUTKIN DOCUMENT NO. 2 PAGE 28 OF 35 FILED: 04/04/2023

The CI metric is the net grams of carbon dioxide equivalent (CO,e) emitted per megajoule of energy over the life cycle.

RNG feedstocks (i.e., food waste, woody biomass, livestock waste, wastewater sludge, landfill biogas) have lower CI values than fossil natural gas and diesel fuel (see Figure 2).

The animal manure-to-RNG pathway has the largest negative CI (-525 to -150 grams CO₂e per megajoule of energy) because diversion of manure from open lagoons to hooded lagoons avoids methane emissions to the atmosphere. Methane is a powerful greenhouse gas with warming potential 28–34 times greater than carbon dioxide. Avoiding these methane emissions creates a large negative CI for the animal manure-to-RNG pathway.

The food/green waste-to-RNG pathway has Cl's ranging from -20 to +10 grams CO₂e per megajoule of energy. However, this Cl is an order of magnitude lower than the animal manure-to-RNG pathway due to transportation emissions and inconsistent quality of the food waste. That is, emissions for delivering food/green waste from widely dispersed locations (i.e., grocery stores, restaurants, food service locations) to the anaerobic digester are large relative to collecting animal manure from a herd of livestock collocated in a barn or livestock pen.

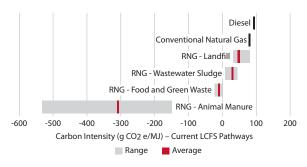
Renewable natural gas offers potential benefits in decarbonizing Utah's energy mix. However, some raise questions about 1) RNG's scalability to cover Utah's natural gas demand, 2) the economics of producing RNG, and 3) overall greenhouse gas impacts.

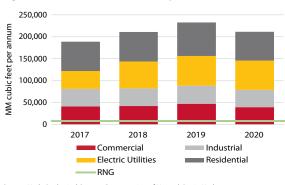
Scalability to Meet Demand Utah consumed 211 billion cubic feet of natural gas in 2020, with the residential sector accounting for one-third of total natural gas consumption (see Figure 3). Natural gas heats 4 in 5 Utah households.⁸

Utah's current RNG feedstocks could cover about 4% of Utah's natural gas consumption, approximating the starting points of the RNG mix ratio by both California and British Columbia utilities cited in the Overview.

RNG production levels are currently limited by landfill, livestock, and food waste streams. However, future RNG production levels may increase when new technologies such as power-to-gas and thermal gasification are considered.

Figure 2: Carbon Intensity of RNG Feedstocks





Source: Utah Geological Survey; Consumption of Natural Gas in Utah

Power-to-Gas Electricity produced from wind or solar is frequently surplus to utility system requirements because of renewable energy's intermittent generation. Utilizing this surplus renewable electricity in an electrolyzer creates oxygen (O_2) and green hydrogen (H_2) . In the third unit of Figure 4, green hydrogen and carbon dioxide flow into a reactor, creating renewable natural gas (RNG) having no carbon footprint.

Green hydrogen, generated from renewable energies such as solar or wind, has no carbon footprint, whereas hydrogen from fossil fuels has higher carbon intensity. Figure 5 displays the pathways to gray, brown and blue hydrogen.

Green hydrogen will feature prominently in Utah's energy transition to lower-carbon-intensity fuels. The Intermountain Power Project (IPP) in Delta, Utah will fuel switch from coal to a mix of 70% natural gas and 30% green hydrogen in 2025. By 2045, green hydrogen will be the sole feedstock for IPP.

PEOPLES GAS SYSTEM, INC. DOCKET NO. 20230023-GU EXHIBIT NO. LR-1 WITNESS: RUTKIN DOCUMENT NO. 2 PAGE 29 OF 35 FILED: 04/04/2023

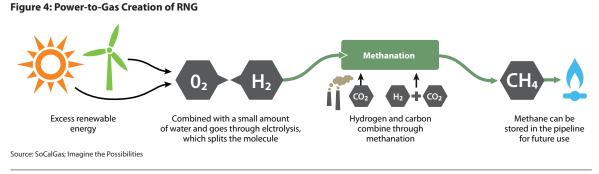
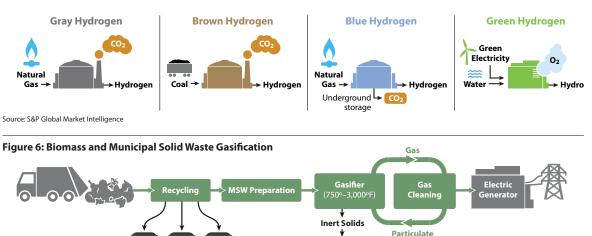


Figure 5: Colors of Hydrogen Generation



Source: Zafar, Salman. (2009). Gasification of municipal solid wastes. Energy Manager, 2, 47–51; https://www.researchgate.net/figure/Schematic-of-MSW-Gasification-and-Power-Generation-Plant_fig1_285295261

Construction Materials

Currently North America's only green hydrogen supplier, located in eastern Canada, produces 8,000 kilograms of green hydrogen per day. However, announced green hydrogen projects in North America will ramp up production to 290,000 kilograms per day by the middle of the decade.⁹

Metals

Glass

Plastics

Mitsubishi Power, Magnum and Chevron formed a joint venture to produce, store and transport green hydrogen in the western United States. The joint venture, situated adjacent to IPP, will generate green hydrogen via electrolysis. This green hydrogen will be stored in an existing underground salt dome beneath IPP. *Thermal Gasification* Gasification converts carbon-based raw materials such as biomass or waste products in a high-temperature/-pressure vessel into synthetic gas, an intermediate in the production of hydrogen and carbon dioxide (see Figure 6). Gasification is the leading technology for converting forest waste products and coal into hydrogen. While few gasification projects are in operation globally, this technology has potential to be a dominant waste-to-energy process. Challenges to thermal gasification include high capital costs, high operating costs, and the large scale required.

PEOPLES GAS SYSTEM, INC. DOCKET NO. 20230023-GU EXHIBIT NO. LR-1 WITNESS: RUTKIN DOCUMENT NO. 2 PAGE 30 OF 35 FILED: 04/04/2023

RNG's Role in Reducing Greenhouse Gas Emissions

This section examines how RNG deployment as a heating source for the residential and commercial sectors may decrease greenhouse gas emissions. The trend towards building electrification will be evaluated. Finally, RNG's utilization in heavy-duty vehicle fleets will be reviewed.

Heating Fuel in Commercial and Residential Sectors RNG diverts waste product–produced methane from entering the atmosphere, turning it into a usable energy source. Current Utah RNG potential feedstocks total about 4% of the state's natural gas demand. Injecting RNG into the natural gas stream delivered to industrial, commercial and residential sectors lowers the carbon intensity of fuel delivered by the gas utility.

Reducing carbon is a national policy interest. Natural gas delivered to commercial and residential buildings accounted for 11% of Utah's greenhouse gas emissions in 2018 (see Figure 7).

Municipalities and cities in other states have recently passed ordinances to electrify new buildings instead of delivering natural gas. Building electrification is a strategy to convert fossil fuel-based elements of daily activities to run on electricity so benefits of lower-carbon fuels are realized. However, electrification as a decarbonization strategy depends upon using electricity generated by low-carbon sources.

Comparison of electricity feedstocks in the western states illustrates how building electrification may have carbon

Figure 7: Commercial and Residential CO₂ Emissions in Utah, 2018

Buildings account for 11% of Utah's CO² emissions.

4	6.9%	30	.8%	11.5%		
				6.4% — 4.59		
Electric Power	Transportation	Industrial	Residentia	l ∎Cor	nmercia	al

Source: U.S. Energy Information Administration

Table 3: Western States Electricity Feedstocks, 2019

benefits for states with low-carbon-intensity electricity, but no carbon benefits for states with higher carbon-intensive electricity (see Table 3).

In Utah, electricity is 65% coal-fired. In this situation, building electrification in Utah would increase carbon emissions relative to buildings fueled by natural gas. Utah's electricity carbon intensity emissions factor is 1.65 lbs. CO_2 per kWh, compared with the natural gas emissions factor of 0.91 lbs. CO, per kWh.

By contrast, Idaho's electricity comprises 76% renewables, the highest percentage among the western states, and 24% natural gas, long considered a transition fuel to achieve a smaller carbon footprint. More importantly, natural gas covers Idaho's baseload electricity demand when renewable energy sources become intermittent.

While newly built all-electric homes and buildings may be cost-competitive with homes using natural gas, retrofits can be considerably more expensive, depending on existing heating and cooking systems plus the cost of effectively converting them. In San Francisco, a recent study estimated costs for retrofitting a quarter million housing units using natural gas. Estimated retrofit costs ranged from \$14,000 to \$25,000 per unit.¹⁰

An alternative to the building electrification strategy has arisen. Modifying the utility natural gas streams to include RNG achieves carbon reduction. A Navigant Consulting study found that if 46% of SoCalGas natural gas delivered to residential customers were RNG, the emissions reduction would equal that achieved with building electrification.¹¹

Transportation Fuel RNG also serves as a vehicle fuel occupying the same market niche as fossil-fuel natural gas. RNG converts to either compressed natural gas (CNG) or liquefied natural gas (LNG), which are both interchangeable with fossil natural gas in servicing the heavy-duty vehicle market. LNG is more expensive to produce and store than CNG, but its higher

Table 3: Western States Electricity Feedstocks, 2019									
State	Coal	Renewables	Natural Gas	Petroleum	Nuclear	Total	Pounds CO ₂ per kWh		
Idaho	0%	76%	24%	0%	0%	100%	0.22		
Washington	7%	70%	15%	0%	8%	100%	0.29		
California	0%	48%	43%	0%	8%	100%	0.39		
Oregon	4%	62%	34%	0%	0%	100%	0.40		
Nevada	7%	28%	65%	0%	0%	100%	0.75		
Arizona	20%	11%	41%	0%	28%	100%	0.82		
New Mexico	42%	24%	34%	1%	0%	100%	1.26		
Colorado	45%	25%	30%	0%	0%	100%	1.27		
Utah	65%	11%	24%	0%	0%	100%	1.65		
Montana	71%	7%	10%	0%	12%	100%	1.66		
Wyoming	84%	13%	3%	0%	0%	100%	1.88		

Note: Carbon intensity emissions factors are 2.21 lbs. CO₂ per kWh for coal, 0.91 for natural gas, and 2.13 for petroleum. Source: US Energy Information Administration

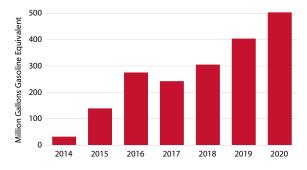
ource. Of Energy mornation Auministration

PEOPLES GAS SYSTEM, INC. DOCKET NO. 20230023-GU EXHIBIT NO. LR-1 WITNESS: RUTKIN DOCUMENT NO. 2 PAGE 31 OF 35 FILED: 04/04/2023

density makes it preferable for long-distance travel. LNG and CNG are well suited to heavy-duty fleet vehicles refueling at a base location. About 9% of all U.S. heavy-duty trucks operate on natural gas.¹²

The Renewable Fuel Standard, created by the U.S. Congress in the 2005 Energy Policy Act, incentivizes blend stocks that lower greenhouse gas emissions. RNG's growth coincided with technical issues that prevented cost-effective cellulosic conversion of crop residues into liquid fuels. To fill this lowcarbon fuel production gap created by technical issues, EPA administrators permitted RNG to receive incentives associated with the cellulosic category, spurring a rapid production increase from 2014 to 2016 (see Figure 8).

Figure 8: Renewable Natural Gas as a Transportation Fuel, 2014–2020



Source: U.S. Environmental Protection Agency, Public Data for the Renewable Fuel Standard

Community Benefits of Renewable Natural Gas

Benefits of renewable natural gas from waste products accrue to local and municipal operations in communities in Utah. Using biogas to generate electricity defrays operating expenses. Waste products that previously held no value are now converted into revenue streams by means of supplying renewable natural gas (e.g., Smithfield Hog Farms), transportation fuel (e.g., Bayview landfill), or electricity (e.g., Ballard, Sunderland, and Wadeland dairies).

Landfill Gas The Environmental Protection Agency's Landfill Methane Outreach Program (LMOP) tracks active landfills as well as landfills closed after 2000, since landfills continue to emit significant volumes of methane for over 20 years after closure. The LMOP database reveals the following about Utah:

- 27 of the 54 Utah landfill sites are operational.
- Eight sites collectively capture 7 million cubic feet of biogas per day, generating 10 MW electricity supporting on-site operations.
- The Bayview landfill site in Elberta will sell RNG into the transportation market starting in November 2021.

Community benefits include defraying landfill operating expenses by creating electricity and transportation-grade fuels.

Animal Manure Biogas from animal manure has high potential monetary value because its large negative carbon intensity creates credits in the federal Renewable Fuel Standard program and California's Low Carbon Fuel Standard program (see Figure 2 on page 4).

Prior to 2005, customary farm practice was to allow livestock manure to accumulate in an open lagoon, releasing methane vapors into the atmosphere. However, after Congress enacted the Energy Policy Act of 2005, programs at the federal and state level incentivized capture of methane vapors.

- <u>U.S. Renewable Fuel Standard (RFS)</u> The RFS credit for methane produced by animal manure from waste digesters was \$22 per MMBTU during early 2021.¹³ In July 2021, natural gas traded at \$3.75 per MMBTU, so the RFS credit was five times the market price of fossil natural gas.
- <u>California Low Carbon Fuel Standard</u> The California credit for RNG was \$45 per MMBTU in 2019,¹⁴ also a large multiple of the market price of fossil natural gas.

RNG volumes sold into California's transportation market attract stackable federal and state credits. These stackable credits create large incentives to generate motor fuels from RNG created from animal manure. However, this course of action is moderated by the following factors:

- California's natural gas transportation market will eventually saturate with new supplies of RNG.
- Financing RNG projects dependent upon federal and state credits may deter financing sources averse to regulatory and market risks.

Utah currently has five farm-related operational anaerobic digesters (see Table 4).

Farms with anaerobic digesters accrue the following benefits:

- Revenues diversify because spare digester capacity may attract non-farm organic waste deliveries with the farm gaining "tipping fees" for each delivery.
- Digesters improve soil health by converting nutrients in manure into a more accessible form for plants to use.
- RNG production converts into electricity powering on-farm needs, diminishing out-of-pocket expenditures for utility electricity.
- Digesters reduce odors from livestock manure, lessening negative impacts of farm operations on local communities.

PEOPLES GAS SYSTEM, INC. DOCKET NO. 20230023-GU EXHIBIT NO. LR-1 WITNESS: RUTKIN DOCUMENT NO. 2 PAGE 32 OF 35 FILED: 04/04/2023

Table 4: Utah Agricultural Anaerobic Digester Facilities

Name	City	Biogas Use	Attributes
Ballard Hog Farms	Benson	Cogeneration	Animals: 650 swine Electricity: 297 MWh/year
Smithfield Hog Production	Milford	Pipeline Gas	RNG production: 240,000 dekatherms
Sunderland Dairy	Chester	Electricity	Animals: 750 dairy cows Electricity: 369 MWh/year
Wadeland Dairy	West Weber	Cogeneration	Animals: 1,200 dairy cows Electricity: 823 MWh/year
Blue Mountain Biogas	Milford	Electricity	Animals: Swine Electricity: 3.2 MWh/year

Wastewater Treatment Plants Utah has 20 wastewater treatment plants. The Central Valley Reclamation Facility (Salt Lake County) and the North Davis Sewer District (Davis County) use methane from anaerobic digesters to supply heat and power for plant operations. Each location has approximately 3,300KW of power demand. Electricity generated on-site covers approximately 85% of power demands, with the balance supplied by the local utility. Both locations provide bio-solids to fertilize alfalfa hay crops and turf grass production.

Source: US Environmental Protection Agency, AgSTAR Livestock Anaerobic Digester Database

State Policies Supporting Renewable Natural Gas

The U.S. federal government recently rejoined the Paris Climate Accord and aims for carbon neutrality by 2050. Several states have assumed leading roles in adoption of RNG initiatives. This section examines financial incentives for anaerobic digesters, organic waste bans, and addition of RNG into fossil natural gas supplied by utilities.

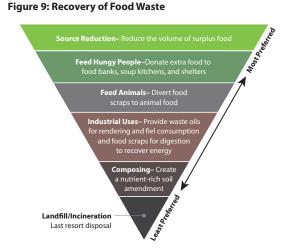
Financial Incentives States have created financial incentives for capital equipment such as anaerobic digesters and pipeline infrastructure needed to inject RNG into existing natural gas infrastructure. Incentives include:

- Direct state payments to defray capital expenditures. California SB457's monetary incentive program supports dairy cluster projects needing interconnecting pipelines to reach natural gas infrastructure.¹⁵
- 2. Tax exemption for RNG equipment. Washington State grants a 75% exemption on sales taxes for anaerobic digesters,¹⁶ effectively reducing the sales tax rate from 6.5% to 1.6%. The capital cost of an on-farm anaerobic digester ranges from \$400,000 to \$5 million depending on the number of livestock and technology.¹⁷ However, on the assumption that a typical on-farm anaerobic digester costs \$1.2 million pre-tax, the tax savings in Washington would amount to roughly \$60,000 per anaerobic digester.
- 3. Cost recovery of RNG capital equipment. Oregon's SB98 instructs the public utility commission to "ensure recovery of all prudently incurred costs," contributing to a laddered progression of RNG goals through 2050 set by lawmakers, starting at 5% in 2024 and peaking at 30% in 2050. Oregon's public utility commission confirmed the economic feasibility of Oregon utility ratepayers funding the buildout of RNG infrastructure.

Organic Waste Bans New York's legislature passed the 2019 Food Donation and Food Scrap Recycling Act, a step forward in preventing food waste, rescuing surplus wholesome food for those in need, and recycling any remaining food scraps.

Forty percent of food in the U.S. is wasted. Food amounts to 18% of the solid waste streams sent to landfills, where decomposing organic materials release methane into the atmosphere. If global food waste were a country, it would be the third largest emitter of methane after the United States and China.¹⁸ Redirecting food waste to anaerobic digesters avoids methane release and creates RNG.

The Environmental Protection Agency frames the food waste issue in humanitarian terms. Ideally, food production would match demand, thereby saving land, water, and energy tied to food waste. The next highest priority is alleviation of hunger, while creation of energy is the lowest priority (see Figure 9).



Source: Natural Resources Defense Council

PEOPLES GAS SYSTEM, INC. DOCKET NO. 20230023-GU EXHIBIT NO. LR-1 WITNESS: RUTKIN DOCUMENT NO. 2 PAGE 33 OF 35 FILED: 04/04/2023

State Legislatures and Public Utility Commissions Adding RNG into fossil natural gas deliveries to rate-paying utility customers would incur additional costs such as biogas upgrading and interconnections services from a cluster of hog farms to the utility pipeline.

Two regulatory principles potentially impede RNG integration into fossil natural gas delivered to ratepayers. Public utility commissions govern utility rates, allowing utilities to recover capital asset investments with an associated rate of return. The "least cost" regulatory principle requires utilities to demonstrate their investments represent the lowest-cost option while maintaining reliable service. The "used and useful" principle requires assets be physically used and useful to current ratepayers before those ratepayers pay the costs associated with them.

State legislatures have introduced innovative policies by issuing instructions to the public utility commission, implementing pilot programs to include environmental benefits in the assessment of the "least cost" determination, or allowing ratepayers to self-select for higher utility payments.

Issuing Instructions When Oregon's legislature passed SB98 in 2019, the legislature instructed the public utility commission to adopt a statewide rule to implement RNG target goals while providing a ratepayer protection plan against higher costs due to biogas conditioning and interconnection services. SB98 states that the natural gas utility's incremental annual costs may not exceed 5% of "total annual revenue requirement," thereby protecting Oregon ratepayers from excessively higher costs.

Pilot Programs Utilities may narrowly define an RNG pilot program in order to gain flexibility on the "least cost" regulatory principle. Nicor Gas, an Illinois natural gas utility, obtained pilot program approval from the state's public utility commission to interconnect RNG into Nicor's natural gas distribution system.

Conclusion

Renewable natural gas facilitates decarbonization of Utah's energy mix. RNG feedstocks comprise waste streams from livestock, landfills and food. Recycling these waste streams avoids the release of methane, which has warming potential 28–34 times greater than carbon dioxide. Life cycle accounting of RNG pathways enables policymakers to assess environmental benefits.

Utah RNG volumes could supply 4% of Utah's fossil natural gas demand. Blending Utah's current RNG production volumes with fossil natural gas would approximate the starting point for RNG introduction set by California and British Columbia utilities.

Power-to-gas and thermal gasification technologies could enable RNG growth. Power-to-gas is likely in Utah because fuel

Table 5: Vermont RNG Adder Costs

Blend Ratio with Fossil Natural Gas	Annual Cost
10%	\$112
25%	\$280
50%	\$559
100%	\$1,118

Notes: Annual residential natural gas consumption is 90,000 cubic feet. The fossil natural gas price was \$13.14 per thousand cubic feet. Source: Vermont Gas

The Illinois ruling permits capital investment up to \$16 million and allows Nicor Gas to collect an associated tariff.

Voluntary Green Premium Program Making an RNG program voluntary allows self-selection by individual ratepayers for higher costs, avoiding the "least cost" regulatory requirement for this subset of ratepayers willing to pay a "green premium." Vermont Gas allows residential and commercial ratepayers to select an RNG blend percentage. Participants pay an "adder" price based on the difference in cost between fossil natural gas and RNG. Ratepayers choose RNG program participation at various tranches (e.g., 10%, 25%, 50%, and 100%) of their monthly natural gas usage. Table 5 shows levels of estimated "adder" costs for the Vermont program.

Dominion Energy initiated its own voluntary green premium program, GreenTherm, in 2020. Ratepayers elect a number of green attributes added as a surcharge to their monthly gas bill. A green attribute certifies production of RNG and the surcharge acknowledges environmental benefits from carbon-free fuels. A typical Utah residential customer consuming 80 dekatherms per annum would pay \$400 annually for RNG attributes. By capturing methane released from organic waste and repurposing it as RNG, the program reduces contributions to climate change and improves air quality.

switching in 2025 at the Intermountain Power Plant will increase green hydrogen availability.

State policies and local utility actions in Oregon, Washington, California, Illinois and Vermont facilitate RNG growth by offering financial incentives for investment in anaerobic digesters. Cooperation between the state legislatures and public utility commissions has facilitated commingling of renewable natural gas and fossil natural gas while providing ratepayer protection against higher costs due to biogas upgrading and interconnection to utility pipelines.

PEOPLES GAS SYSTEM, INC. DOCKET NO. 20230023-GU EXHIBIT NO. LR-1 WITNESS: RUTKIN DOCUMENT NO. 2 PAGE 34 OF 35 FILED: 04/04/2023

Endnotes

- 1. U.S. Department of Agriculture, Food Waste FAQs, https://www.usda.gov/ foodwaste/faqs
- 2. Environmental Protection Agency, Sustainable Management of Food, https://www.epa.gov/sustainable-management-food/wasted-foodprograms-and-resources-across-united-states
- 3. Wasatch Resource Recovery, https://wasatchresourcerecovery.com/
- National Association of Clean Water Agencies, https://afdc.energy.gov/ fuels/natural_gas_renewable.html
- Environment and Energy Study Institute, https://www.eesi.org/papers/ view/fact-sheet-biogasconverting-waste-to-energy
- U.S. Whitehouse website, https://www.whitehouse.gov/briefing-room/ statements-releases/2021/04/22
- United States Environmental Protection Agency, Landfill Methane Outreach Program, https://www.epa.gov/lmop/project-and-landfill-datastate
- 8. United States Energy Information Administration, 2021 Utah State Energy Profile, https://www.eia.gov/state/data.php?sid=UT
- RBN Hydrogen Billboard, U.S. Hydrogen Market Fundamentals, 15 September 2021, https://rbnenergy.com/hydrogen-billboard/ report/2021-09-15
- Institute for Energy Research, Electrifying Homes could cost San Francisco, https://www.instituteforenergyresearch.org/fossil-fuels/gas-and-oil/ electrifying-homes-could-cost-san-francisco-5-9-billion/

- Navigant Consulting Inc., Analysis of the Role of Gas for a Low-Carbon California Future, https://www.socalgas.com/1443741887279/SoCalGas_ Renewable_Gas_Final-Report.pdf
- 12. US Department of Energy, Alternative Fuels Data Center, https://afdc. energy.gov/vehicles/natural_gas.html
- United States Environmental Protection Agency, biogas from a waste digester corresponds to a D5 RIN code, https://www.epa.gov/fuelsregistration-reporting-and-compliance-help/rin-trades-and-priceinformation
- M.J. Bradley & Associates, Renewable Natural Gas Project Economics, https://www.mjbradley.com/sites/default/files/RNGEconomics07152019. pdf
- California Legislative Information, https://leginfo.legislature.ca.gov/faces/ billTextClient.xhtml?bill_id=201920200SB457
- Database of State Incentives for Renewables & Efficiency, https:// programs.dsireusa.org/system/program/detail/576
- 17. Exploring Energy Efficiency & Alternatives, https://www.e3a4u.info/ energy-technologies/anaerobic-digesters/economics/
- New York State Passes Landmark Food Waste Bill, https://www.nrdc.org/ experts/margaret-brown/new-york-state-passes-landmark-food-waste-bill



PEOPLES GAS SYSTEM, INC. DOCKET NO. 20230023-GU EXHIBIT NO. LR-1 WITNESS: RUTKIN DOCUMENT NO. 2 PAGE 35 OF 35 FILED: 04/04/2023



DAVID ECCLES SCHOOL OF BUSINESS

Partners in the Community

The following individuals and entities help support the research mission of the Kem C. Gardner Policy Institute.

Legacy Partners

The Gardner Company Intermountain Healthcare Clark and Christine Ivory Foundation KSL and Deseret News Larry H. & Gail Miller Family Foundation Mountain America Credit Union Salt Lake City Corporation Salt Lake County University of Utah Health Utah Governor's Office of Economic Opportunity WCF Insurance Zions Bank

Executive Partners

Mark and Karen Bouchard The Boyer Company Salt Lake Chamber

Sustaining Partners

Clyde Companies Dominion Energy Staker Parson Materials and Construction

Kem C. Gardner Policy Institute Advisory Board

Cameron Diehl

Lisa Eccles

Conveners

Michael O. Leavitt Mitt Romney

Board

Scott Anderson, Co-Chair Gail Miller, Co-Chair Doug Anderson Deborah Bayle Cynthia A. Berg Roger Boyer Wilford Clyde Sophia M. DiCaro Spencer P. Eccles Christian Gardner Kem C. Gardner Natalie Gochnour Brandy Grace Rachel Hayes Clark Ivory Mike S. Leavitt Derek Miller Ann Millner Sterling Nielsen Cristina Ortega Jason Perry Ray Pickup Gary B. Porter Taylor Randall Jill Remington Love Brad Rencher Josh Romney Charles W. Sorenson James Lee Sorenson Vicki Varela

Ex Officio (invited)

Governor Spencer Cox Speaker Brad Wilson Senate President Stuart Adams Representative Brian King Senator Karen Mayne Mayor Jenny Wilson Mavor Erin Mendenhall

Kem C. Gardner Policy Institute Staff and Advisors

Leadership Team

Natalie Gochnour, Associate Dean and Director Jennifer Robinson, Associate Director Mallory Bateman, Director of Demographic Research Shelley Kruger, Accounting and Finance Manager Colleen Larson, Administrative Manager Dianne Meppen, Director of Survey Research Nicholas Thiriot, Communications Director James A. Wood, Ivory-Boyer Senior Fellow

Staff

Eric Albers, Research Associate Max Backlund, Senior Research Associate Max Becker, Research Associate Samantha Ball, Senior Research Associate Mallory Bateman, Senior Research Analyst Andrea Thomas Brandley, Research Associate Kara Ann Byrne, Senior Research Associate Mike Christensen, Scholar-in-Residence Phil Dean, Public Finance Senior Research Fellow John C. Downen, Deputy Director of Economic and Public Policy Research Dejan Eskic, Senior Research Fellow

Emily Harris, Senior Demographer Michael T. Hogue, Senior Research Statistician Mike Hollingshaus, Senior Demographer Thomas Holst, Senior Energy Analyst Jennifer Leaver, Senior Tourism Analyst Levi Pace, Senior Research Economist Shannon Simonsen, Research Coordinator Joshua Spolsdoff, Senior Research Economist Paul Springer, Senior Graphic Designer Laura Summers, Senior Health Care Analyst

Faculty Advisors

Matt Burbank, College of Social and Behavioral Science Adam Meirowitz, David Eccles School of Business Elena Patel, David Eccles School of Business Nathan Seegert, David Eccles School of Business

Senior Advisors

Jonathan Ball, Office of the Legislative Fiscal Analyst Silvia Castro, Suazo Business Center Gary Cornia, Marriott School of Business Wes Curtis, Community-at-Large Theresa Foxley, EDCUtah Dan Griffiths, Tanner LLC Emma Houston, University of Utah Beth Jarosz, Population Reference Bureau Darin Mellott, CBRE Pamela S. Perlich, University of Utah Chris Redgrave, Community-at-Large Wesley Smith, Western Governors University Juliette Tennert, Utah System of Higher Education

INFORMED DECISIONSTM

Kem C. Gardner Policy Institute | 411 East South Temple Street, Salt Lake City, Utah 84111 | 801-585-5618 | gardner.utah.edu



(EN) RenewableEnergy Jan2022



PEOPLES GAS SYSTEM, INC. DOCKET NO. 20230023-GU EXHIBIT NO. LR-1 WITNESS: RUTKIN DOCUMENT NO. 3 PAGE 1 OF 1 04/04/2023 ||____ FILED:

Located in Trenton, the RNG system will clean waste gas from cow manure to pipeline-quality gas for injection into the interstate pipeline. and will own and operate the processing plant and all related pipeline and interconnection infrastructure. The Alliance Dairy project is expected to generate enough RNG to fuel about 4,400 homes a year. Peoples Gas has developed, built, The New River project should generate enough RNG to the 11.27,000 homes a year and reduce the Identific methane emissions by about 14,000 tons per year and help avoid emissions by more than 34,000 tons per year. Alliance Dairy Alliance Dairy Vew River

New River Landfill Located in Raiford, the RNG system will emissions, equivalent to planting 75,000 acres

condition biogas from the New River landfill to inject into the interstate

Peoples Gas has developed and built and will own all pipeline and interconnection infrastructure to deliver the RNG to the state pipeline system.

arson Dairy

Learn more about renewable natural gas. PeoplesGas.com/RNG





Florida's RNG potential

_|

RNG, like natural gas, is efficient and versatile energy. It can be used directly or as a reliable backup, especially for other renewable sources. For instance, there is enough RNG potential here to support increased solar energy use. When the sun isn'tshining and there isn't enough solar energy stored to serve demand, RNG is available to provide consistency and resiliency. Peoples Gas is Florida's largest natural gas distributor and is key to bringing RNG to the state.

Current RNG Investments Peoples Gas is invested in Florida's first RNG facilities – with additional projects in development.

Larson Dairy

Located in Okeechobee, the RNG system includes two bloggs conditioning facilities to clean waste gas from ow manure to pipeline quality gas for injection into the interstate natural gas pipeline system to serve natural gas customers across Florida.

Peoples Gas has developed and built pipeline and interconnetorin infrastructure to move the blogas to the conditioning facilities and then deliver the conditioned gas to the intersate pipeline system.

The Larson Dairy project is expected to generate enough RNG to fuel about 5,700 homes a year. The facility will

offset 57,000 metric tons of greenhouse gas

of forest each year.

natural gas pipeline system.

Scan for an informative video.




PEOPLES GAS AN EMERA COMPANY TECO





000

Inel



gas emissions with significant contribution from natural gas. Solar production is expanding, and the development of energy storage and other solutions are evolving so we have more energy options becommig available and economical. One emerging resource for Florida is renewable natural gas.

essentially purified. Through the process, methane that Renewable natural gas – or RNG – is waste gas that is

would otherwise be emitted into the atmosphere is septured and deamed. It can then be blended into the natural gas supply within the pipeline system, or put to direct use for power generation or as a tab alternative for transportation vehicles. RNG works just like natural gas so there's no

wastewater treatment operators for instance, the production of RNG helps reduce the cost of waste removal, lower overall methane emissions from the operation, and generate a new revenue stream. Utilities like Peoples Gas can increase For those producing waste gas, farmers, landfill and

gas supply and improve reliability while reducing carbon intensity. More specific for freet operators. NG dispaces carbon-heavy fuels like diesel and has the lowest carbon-intensity of all transportation fuels. Since 2014, NIG production has grown more than ten-fold across the U.S. to help the transportation industry meet environmental goals

Renewable Natural Gas (RNG) is an energy source wade from garbage and wate. After it's cleaned, it can be used for homes, businesses and vehicles.

Pipeline

CF3 Renewable Natural Gas

Conditionir

nimal Wast Se al Landfill or

griculture Wat

D

Food Wast

F

Peoples Gas System, Inc. Capital Projects Summary

Capital Category	Project / Expenditure	2022	2023	2024
Growth	CNG Fueling Stations	\$ 700,669	\$ -	\$ -
Growth	FGT to Jacksonville Export Facility	-	32,648,919	48,249,446
Growth	Main-New River	5,003,448	583,008	-
Growth	RNG Biogas Lines Brightmark	1,790,552	9,500	-
Growth	RNG Equipment Alliance	3,028,764	1,678,410	-
Growth	RNG Pipe - Brightmark	2,729,251	999,096	-
Growth	RNG Pipe Alliance	1,289,063	(984,919)	-
Growth	RNG Station Brightmark	180,743	33,192,324	-
Growth	CNG Pipe Orlando	108,675	-	-
	Subtotal Growth	\$ 14,831,165	\$ 68,126,336	\$ 48,249,446
Reliability, Resiliency, and Efficiency	Blue Marlin LNG	\$ (6,251)	\$ -	\$ -
	Subtotal RRE	\$ (6,251)	-	\$ -
Total		\$ 14,824,914	\$ 68,126,336	\$ 48,249,446